

|--|

Date: 4th September 2018

To the Mayor and Members of Cabinet

2018-19 Quarter 1 Finance and Performance Improvement Report & 'Delivering for Doncaster' Booklet

Relevant Cabinet Member(s)	Wards Affected	Key Decision
Mayor Ros Jones	All	Yes

EXECUTIVE SUMMARY

1. This report focuses on the quarter 1 financial and performance information to indicate our current position towards our 2018/19 budget, performance against key Service Standards and our progress towards delivery of outcomes set out in the Mayor's 4-year plan 'Doncaster Growing Together'. Quarter 1 has got off to a good start with the majority of performance measures reported on track.

Financial Position: £3.6m overspend

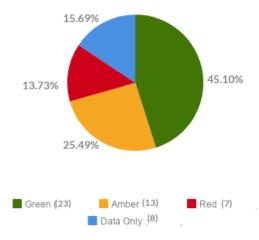
2. At quarter 1, the Council is forecasting a year-end overspend of £3.6m. Further details are provided in the paragraphs 36 to 42.

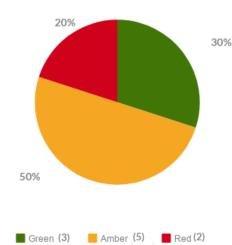
Performance

There are two kinds of indicators used to monitor performance - Service Performance Measures, which are a mixture of internal service standard measures that assess whether we are 'getting the basics right'. Performance measures - that are of interest to the citizens of Doncaster, and also Outcome Framework Measures where the outcomes include contribution from Doncaster council services and the wider Team Doncaster partnership.

Performance Position:

51 service measures (profiled opposite) Further details on the performance against the Service Standards can be found in the booklet against each of the Themes.





Performance Position:

10 Outcome Framework measures (profiled opposite)

Further details on the performance against Outcomes Framework can be found in the booklet against each of the Themes.

There are an additional 30 outcome framework measures, which are recorded as information only as these do not have targets

3. Headlines include -

- 7% point increase on last year's Key Stage 2 results when compared to last year's (provisional figures).
- We continue to meet out demand for new homes with a further 243 new homes achieved in the quarter against our annual target of 920.
- Despite a slight improvement when compared to the same time last year, persistent absence in schools, particularly at secondary level remains a challenge for us. School Improvement Strategies are being rolled out to address 'schools of concern'.
- Local authority spend with local businesses is stable and is on target at 73% at the end of quarter 1 (£28m spent with local suppliers out of £38.3m revenue expenditure) and overall staff sickness for year-end stands at an average of 9.19 days per employee, which is a slight increase from Q4 position.
- 4. Further performance detail is contained in the accompanying 'Delivering for Doncaster' booklet, which shows considerable progress been made in quarter 1 in all aspects of Doncaster Growing Together our partnership transformation. Highlights include the launch of the post 16 review of Education, the announcement that a UTC would be located in Doncaster, the opening of the second phase of Great Yorkshire Way, and a range of high quality events in the Town Centre including the second year of our food festival Delicious Doncaster. This booklet also includes our key service standard measures which provide both qualitative and quantitative measures to give an overview of the services our residents receive. Also included is the progress and position against borough wide key outcome framework measures aims to give a balanced overview of our current performance position.

EXEMPT REPORT

5. This report is not exempt

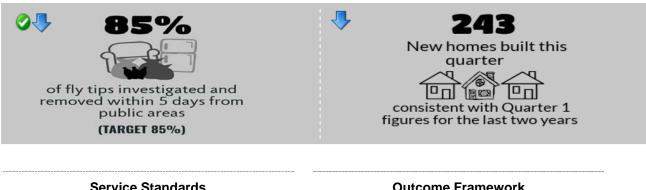
RECOMMENDATIONS

- The Mayor and Members of Cabinet are asked to note and comment on the quarter 1 performance and financial information; and;
 - approve the fee detailed in paragraph 42;
 - note the changes to the Strategic Risks as detailed in paragraphs 43 to 45;
 - approve the new additions to the Capital Programme, detailed in the Appendix A Finance Profile
 - consider and note treasury management quarterly performance report detailed within Appendix A Finance Profile

WHAT DOES THIS MEAN FOR THE CITIZENS OF DONCASTER

Per	formance	Finance			
	OK – Performance on target	An underspend of less than 3% or an overspend of less than 0.5%			
Δ	Warning – Performance mostly on target	An underspend of less than 5% or an overspend between 0.5% and 1%			
	Alert – Performance below target	An underspend of more than 5% or an overspend of more than 1%			
-	Information Only – These performance indicators do not have targets				
?	Unknown – These performance indicators are unable to assess a traffic light rating due to missing data.				
	↑ improvement Sa	me as last time getting worse			

LIVING:



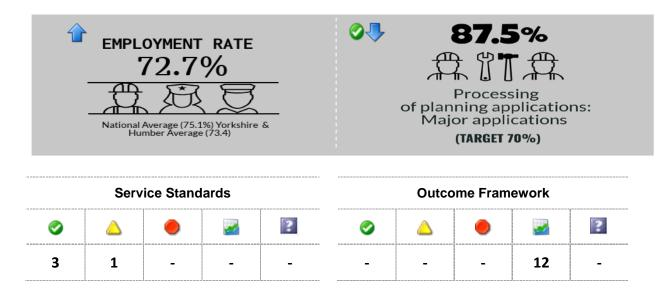
	Serv	ice Stand	ards			Outco	me Fram	ework	
②	Δ	•	<u> </u>	?	Ø	Δ	•	<u> </u>	?
4	3	0	0	0	1	<u>-</u>	<u>-</u>	11	_

- 7. Doncaster has performed well in the latest release of the Active Lives Survey, which shows an increase in levels of Physical Activity, 67% of people over the age of 19 doing 150 mins of activity per week. This is an increase from last year and better than national average the data comes from a survey so some caution on how significant this change should be noted. The work with Sport England continues with key insight work now commissioned and ready to take place.
- 8. In order to ensure we meet the housing needs for our residents the Housing (Homes for All) Programme is working to deliver the right number and more importantly the right types of homes across the borough. A further 243 new homes were delivered in quarter 1, which follows a 15 year high of 1173 last year; this is set against an annual need for around 920 homes per year. The Homelessness Reduction Act 2017 has come into force on 3rd April 2018. This Act places duties on local authorities to intervene at earlier stages to prevent homelessness in their area. Doncaster is compliant with the Act and is now meeting the new regulations and duties placed upon it. However more needs to be done as the latest figures for 2017-18 show that numbers of people who are homeless and in priority need has increased and as a rate per 1000 population Doncaster is now higher than the national average (Doncaster 0.7 against National average of 0.6). We acknowledge challenges around homelessness and rough sleeping in Doncaster, and work continues with our partners and community to address the issue.
- 9. The Vibrant Town Centres Programme is working to improve the co-ordination of activity and services that take place, initially in the town centre. During Q1 the programme has

planned and supported major events in the town centre namely Delicious Doncaster and Tour de Yorkshire. An improved model for an integrated town centre team has been introduced which continues work with our partners, businesses, communities and teams from across the council to focus on the Town Centre area, including the challenges we share to deal effectively with drug use and its consequences.

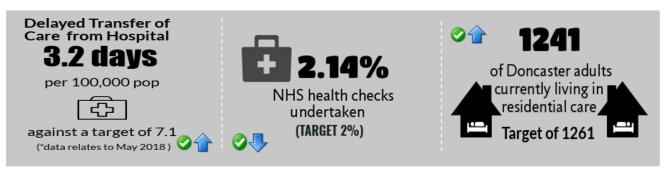
- 10. Recycling rates were below target for the second quarter in a row, but only narrowly so (performance of 45.8% vs annual target 47%). The percentage of fly-tipping investigated and removed within five days continues its long term improving trend and is now on target at 85%. The percentage of land and highways meeting the required cleanliness standards associated with litter, detritus and graffiti continues to be over 90%, but fell short of its more ambitious target of 95%
- 11. Grass cutting services saw a significant drop in performance from 98% to 85%, due to unusual weather conditions, which has affected the number of grass cuts. Therefore, the performance target for quarter 2 needs to be reviewed to reflect the reduced number of cuts required. We are reconfiguring the service so it can react to a potentially longer grass cutting season. 100% of all Licensing Act applications are processed within statutory timescales.

WORKING:



- 12. The focus is to continue to support businesses to grow, bringing new jobs into Doncaster and support local people to access these jobs.
- 13. The percentage of the working age population on out of work benefits continues to fall and the total number of jobs and businesses in Doncaster continue to increase. Doncaster's employment rate has increased 1 percentage point from the last report to 72.7%, which is a larger increase than the regional and national increases and the highest for 12 years. However wage rates have not improved significantly although there are a range of projects in the pipeline to bring more and better quality jobs to the Borough.
- 14. 88% of all major planning applications are processed within required or agreed timeframes, continuing the significant overachievement over a number of years against the national target of 70%.

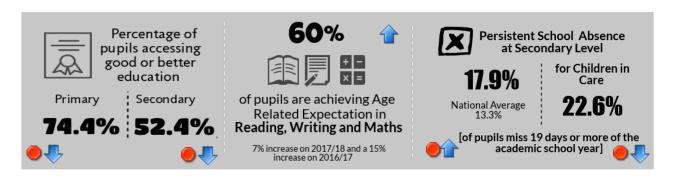
CARING:



Service Standards				Outco	me Fram	ework			
②	Δ	•	<u> </u>	?	②	Δ	•	<u>~</u>	?
6	1	0	2	_	3	2	_	6	-

- 15. We continue to focus on the transformation of Adult Social Care through the 'Your Life Doncaster' programme. Work is being undertaken to ensure the transformation programme is both well designed and well established in order to deliver the new approach.
- 16. The number of people living in Residential care continues to fall with a total of 1,241 against a target of 1261 for the quarter, albeit financial saving remain a challenge. This equates to a value of 144 per 100,000 population (against a target of 172). May's Delayed Transfer of Care rate for Doncaster of 3.2 days per 100,000 pop/day presents a positive picture against a national target for Doncaster of 7.1.
- 17. NHS health check with 2.14% of eligible population aged 40-74 received the necessary check against a target of 2%. The NHS health checks service is a mandatory service and provides health checks for the eligible population of 40-74 year olds in Doncaster which equates to 89844 people in 2018/19. The main objective is to offer the health checks to 20% of the eligible population each year (the criteria is one health check very five years for those eligible). A number of factors have affected the numbers undertaking the offer including changes in primary care, personal and seasonal factors and local awareness of the service.

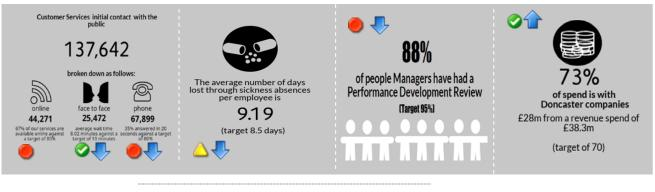
LEARNING:



Service Standards			Outcome Framework						
Ø	Δ	•	<u>~</u>	?	②	Δ	0		?
4	5	3	-	-	-	3	2	1	-

- 18. Our provisional Key Stage 2 results in age related Reading Writing and Mathematics saw some excellent improvements rising 7% points on previous year of 2017/18 and 15% on 2016/17 aided by our Reading Strategy which is now in its 2nd year. This improvement halves the gap between Doncaster and national average performance. Early indication of provisional A-level results show that we have improved on last year and are narrowing the gap with national level.
- 19. Persistent Absence at secondary level reduced 1.4% points with a reported 17.9% for the Autumn Term slightly narrowing the gap with the national average of 13.3% and a 0.4% improvement on the same time last year. Absence levels for children in care of secondary school age are also a concern and further analysis is underway regarding the breakdown of this cohort. An attendance and a communication campaign is planned for autumn 2018 to build on these improvements. Our attendance strategy has engaged a large number of schools in building its strategic response to inclusion. The second year of the programme will include in depth audits of practice within our secondary schools. Although this long standing issue will require collective leadership to make the necessary improvements.
- 20. Ofsted ratings of the schools in the borough show that the quality of our education provision has not improved this quarter. Several Primary settings that had previously been judged as 'good' have been inspected in the quarter and have dropped from a 'good' grading, furthermore two secondary academies have been inspected since the previous data was reported and both retained the same judgement. This presents 74% of our pupils at primary level and only 52% of pupils at secondary level having access to 'good' or 'outstanding' education according to Ofsted figures. Ofsted have recently changed the way they report the data, in that it now includes the predecessor schools for sponsored academies.
- 21. The Doncaster Children's Trust, which became operational in October 2014 reports good performance in a number of areas. Children seen within appropriate timescales, which included children in need, children in care and those on child protection, is a reported 70% and is off target. Amongst their improvement initiatives is improved system recording of statutory visits for children in care.

CONNECTED COUNCIL:



Service Standards				
②	_	•	2	?
3	3	2	-	-

22. For this quarter, the key major and emerging HR and OD risks identified as Organisational and Workforce Capacity, Managing Performance and Additional

- Workforce Spend remain the same as the previous quarter, however, focussed action needs to continue to improve overall performance outcomes.
- 23. Considerable support continues to be provided to the Council's improvement and transformation agendas, to support leaders and managers to shape and deliver change. The Adults, Health and Well Being 'Your Life Doncaster' Programme remains a key priority and significant work has taken place to complete the Learning and Opportunities functional review of their services. Work has also started to move towards creating a single directorate that will draw on the strengths of both Adults, Health and Wellbeing and Learning and Opportunities focussing on improved skills and capacity in better supporting the life course of residents during their transition from childhood through to adulthood, and an emphasis on adopting a family focused approach.
- 24. A number of interventions continue to be offered through the Leadership and Management Development Framework in strengthening capacity building that will ensure our leaders are equipped with the right skills and knowledge to deliver on the Council's priorities. Continued emphasis is still required by managers to create more job opportunities for apprenticeships from entry level through to degree level and deployment of graduates. Support and development has continued around retraining, upskilling and deployment of employees which continue to bring benefits for both the individual and the organisation.
- 25. Performance management has been a key focus for this quarter as the deadline for PDR completions for people managers was at the end of May. Only 73% (331) were completed by the deadline which is significantly lower than the target of 95%. This did increase to 88% (487) by the end of the quarter, however this delay will add pressure for completing the remainder of PDRs for all staff which are due to be completed by the end of July.
- 26. Spend outside of main employment contracts remains a risk and the level remains high in comparison to other large organisations. 45% of additional payment costs still relate to agency worker spend. Agency assignments should be used as a short term solution to staff capacity or skills issues, however currently 57% of assignments have been for more than 6 months and 28% for more than 1 year. This area remains a concern and more effective management is required, particularly in Adults, Health and Wellbeing with 60% of the total assignments being within that directorate.
- 27. The sickness absence rate at the end of the quarter was 9.19 days per full time equivalent employee which is slightly above the corporate target of 8.50 days. Managers still need to ensure sickness triggers are actioned timely (only 48% were actioned within the required timeframe) as well as ensuring the most appropriate action is taken in dealing with both long term and short term absences to improve overall performance.
- 28. The average number of days to process a new housing benefits claims this quarter is 21.08 days compared to 24.02 reported at the same time last year. The number of days to process Council Tax Support applications is 22.23 compared to 24.23 for the same period last year.
- 29. The number of customer services initial contact with the public (online, phone, face to face) were reported at 137,642 a significant drop on the 158,508 reported last quarter. We continue to see an increase in the number of calls received. The changes in waste and recycling contract and a number of staff leaving has resulted in 35% of customer services phone calls being answered within 20 seconds, well below the 80% target, and the average time to answer a call is 2 minutes 26 seconds. For Quarter 2 we intend to review this measure to better align service standards with resource availability. Waiting time at the Civic Office reception is currently 8 minutes 2 seconds, which is well within the 10 minutes target.

30. Local authority spend with local businesses remains on target at 73% (£28m spent with local suppliers out of £38.3m revenue expenditure)

SERVICE PERFORMANCE MEASURES

31. As we commence this new year reporting cycle there are a number of changes that have been proposed with regard to Service Performance measures. This includes the addition of a number of attainment measures around Key Stage 1, 2 and 4, and narrowing the attainment gap, along with volunteer hours across libraries and culture.

FINANCIAL POSITION:

Revenue Budget

32. The Council is currently forecasting a significant overall overspend of £3.6m for 2018/19 as at month 3. It is important to note that this includes the use of considerable one-off funding in Adults, Health & Wellbeing, and without this additional funding, the forecast overspend would be much higher. A summary of the £3.6m forecast overspend is provided below: -

	Quarter 1 Position					
	Gross Budget	Net Budget	Variance Bud			
	£m	£m	£m	%		
Adults, Health & Wellbeing	155.8	73.9	0.7	0.4%		
Learning & Opportunities – CYP	52.8	11.5	0.5	0.9%		
Doncaster Children's Services Trust	45.4	41.5	5.2	11.5%		
Corporate Resources	102.3	21.1	-0.7	-0.7%		
Regeneration & Environment	118.3	33.8	0.1	0.1%		
Subtotal Services Budgets	474.6	181.8	5.8	1.2%		
General Financing	7.2	6.6	-0.1	-1.4%		
Other Council-Wide budgets	10.6	-77.0	-2.1	-19.8%		
Subtotal Council-Wide	17.8	-70.4	-2.2	-12.4%		
Grand Total	492.4	111.4	3.6	0.7%		

- 33. The biggest pressure for the Council is the Doncaster Children's Services Trust contract, reporting a £5.2m forecast overspend for 2018/19. The main areas of over spend are Looked after Children £3.4m, Legal & Early Help £0.6m, Family Support Services £0.4m and Support Services and Management costs £0.6m. The main reasons for the over spend are a continuation of the budget pressures from 2017/18 £3.5m, plus further increased demand pressures in 2018/19 of £0.9m and an efficiency budget reduction of £2m; these are offset by DCST delivering savings of (£1.2m). The Council is in discussions with DCST regarding the reasons for the over spend, what actions can be taken to reduce this and whether any further savings can be delivered in 2018/19.
- 34. Adults, Health & Wellbeing £0.7m overspend this is mainly due to additional costs of placements in care and shortfall in some savings targets:
 - a. Non-residential care (homecare & direct payments) is forecast to overspend by £0.5m through increased activity, average costs of packages and unmet saving target.
 - b. Residential Care £0.6m overspend forecast due to shortfall against saving target as costs and activity have reduced but not in line with financial target.
 - c. Extra Care £0.3m overspend due to more complex and costly care being provided per place.

- d. Deprivation of Liberty Safeguards assessment costs are forecast to overspend by £0.5m due significant increased take up.
- e. These costs are off-set by (£0.4m) underspend on Supported Living mainly due to slippage against the growth funding.
- f. Progress continues to be made against delivery of Transformation Programme and £4.4m saving target with £2.9m delivered to date. The transformation programme and revenue budget are being supported through the use of one-off grant funding of £10.6m of which £1.6m supports slippage against delivery of cuts, £2.8m adult care pressures, £1.4m the programme and £4.8m mainstream care services. It is possible some of the grant funding will be extended to future years, but this highlights the underlying risks of the current budget position.
- 35. The overspends are offset by £0.7m underspend forecast for Corporate Resources mainly due to one-off savings on staffing budgets, £1.8m underspend on the centrally held pensions budget (pension deficit £1.04m, prepayment saving £1.19m, off-set in part by reduced recharges to schools £0.43m) and £0.4m released from the Insurance provision based on the latest claim information.
- 36. The Chief Financial Officer is currently reviewing options about how to manage the impact of the projected year-end position, including use of earmarked reserves.
- 37. The Council is continuing to deliver the Medium-term Financial Forecast including the programme of savings across the multi-year period, although we need to deal with these challenging times. Our aim is to continue to invest in the borough, generating more income and growing the economy. The current level of uncommitted revenue reserves are £11.7m for 2018/19.

Housing Revenue Budget (HRA)

- 38. The balanced 2018/19 HRA budget includes £1.7m contribution from balances. A £1.1m underspend is projected at quarter reducing the contribution from balances to £0.6m. The main variances are £0.5m projected underspend on overall management expenditure, £0.5m additional rent income as a result of lower than budgeted void rent loss (budgeted 1.25%, actual 0.54%) and average rent is higher than budgeted.
- 39. Current rent arrears at quarter 1 stand at £2.0m and are 2.72% of the rent debit, there has been a slight improvement of £55k from year-end. This performance is on track for a year-end performance of 2.50% and is currently ahead of profile but it is being monitored very closely due to the rollout of full service for universal credit. As at 30th June, the amount of former tenants' arrears was £1.1m a slight decrease of £92k from the year end, write offs in the first quarter were £0.214m. The rollout of full service for universal credit means circa £9.0m is due to be collected from clients in 2018/19 rather than direct from housing benefit.

Capital Budget

40. The Capital expenditure projection for 2018/19 is £126.9m in comparison to a budget of £104.7m (£273.3m future years compared to a budget of £205.1m). The increase in actual expenditure is not a concern and is due to a re-basing exercise for new additions to the programme. £8.5m actual expenditure has been incurred up to end of quarter 1. Capital income (receipts) will be in a balanced position on the basis that all sales occur at their projected values within the current year. This is a risk and requires close monitoring, because there are a number of high value sales that are scheduled to complete in Quarter 4. If these sales were to slip, into 2019/20, there would be a £14.4m shortfall that would need to be financed in 2018/19.

Collection Fund

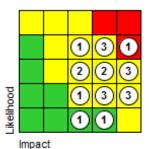
- 41. The current position on the Collection Fund for Council Tax and Business Rates is detailed below:
 - a. The Council Tax Collection Fund is projected to make an in-year surplus of £2.07m, largely attributable to the longer-term collection rate since 1993 of 98.61% being higher than the budgeted collection rate of 98.0% £1.53m and lower than estimated levels of Local Council Tax Support (LCTS) being awarded £0.55m. After allowing for a planned redistribution of accumulated surplus of £3.38m during 2018/19, the accumulated Council Tax Collection Fund surplus as at 31st March 2019 is estimated at £4.09m, of which £3.46m is attributable to the Council.
 - b. Council Tax Arrears (Arrears £18.39m; Target £19.20m). In the first quarter of the year, Council Tax arrears reduced by £2.4m compared to a target of £1.5m. This is usually the biggest reduction as previous year debt that hadn't been billed since annual billing would start to be collected, often in a single payment. The reduction is up nearly £0.20m compared to the same period last year and shows the continued determination of all Revenues staff to pursue all outstanding debt to a conclusion, irrespective of age.
 - c. The Business Rates Collection Fund is projected to make an in-year surplus of £0.25m, largely attributable to the reduction in the estimated change needed for the appeals provision £0.96m, off-set by the estimated lower projection in gross rates payable £0.54m mainly due to appeals being settled affecting previous years. After allowing for a planned recovery of accumulated deficit of £0.62m during 2018/19, the accumulated Business Rates Collection Fund deficit as at 31st March 2019 is estimated at £0.86m, of which £0.73m is attributable to the Council.
 - d. Business Rates Arrears (Arrears £5.41m; Target £5.34m). A reduction of arrears in the first quarter of only £0.70m, which is slightly below the projected target of £0.75m. The smaller than expected reduction is due to retrospective changes in liability being carried out in the current year back into the previous year which can actually significantly increase the arrears figure from the year end position, with repayment plans spread through the current year. As repayments come in during the year it is expected that performance will be on target during quarter 2 and beyond.

Fees and charges

42. An additional offer is proposed for a wedding ceremony on Tuesday's in Priory Place at a fee of £100. At present wedding ceremonies are conducted on a Thursday, Friday and Saturday at Priory Place and on a Wednesday at the Civic Building at the statutory fee of £50. The service would anticipate that couples may select the Tuesday offer instead of the Wednesday statutory fee offer for the additional £50 charged. This would have the potential of generating a maximum fee of £7,800 if the three wedding slots proposed were all taken up. No additional resources are required for the provision of this changed offer.

STRATEGIC RISKS

- 43. There are currently 21 Strategic Risks and all have been updated as part of the Quarter 1 reporting process. The heat map opposite shows a summary of the scores.
- 44. 17 risks have retained the same profile; One risk profiles has increased:
 - Failure to achieve the budget target for 2018/19



Through the implementation of mitigating actions three risk profiles have been reduced:

- Failure to respond to Borough emergencies
- Insufficient capacity and skills in Adults, Health & Wellbeing
- Underdeveloped local market and ineffective market management

- 45. During the quarterly challenge process, no new strategic risks have been proposed. The risk around the underdeveloped local market is being re-worded to better reflect the key issue, the risk around setting the budget for the Trust will be re-worded to move the focus to delivering against the budget and the following 3 risk are being proposed for demotion;
 - Failure to respond adequately to borough emergencies
 - Failure to deliver the EDI Objectives
 - Insufficient capacity and skills in Adults, Health & Wellbeing

OPTIONS CONSIDERED

46. Not applicable.

REASONS FOR RECOMMENDED OPTION

47. Not applicable

IMPACT ON THE COUNCIL'S KEY OUTCOMES

Priority	Implications
All people in Doncaster benefit from a thriving and resilient economy. • Mayoral Priority: Creating Jobs and Housing • Mayoral Priority: Be a strong voice for our veterans • Mayoral Priority: Protecting Doncaster's vital services People live safe, healthy, active and independent lives. • Mayoral Priority: Safeguarding our Communities • Mayoral Priority: Bringing down the cost of living People in Doncaster benefit from a high quality built and natural environment. • Mayoral Priority: Creating Jobs and Housing • Mayoral Priority: Safeguarding our Communities • Mayoral Priority: Bringing down the cost of living All families thrive. • Mayoral Priority: Protecting Doncaster's vital services Council services are modern and value for money. Working with our partners we will provide strong leadership and governance.	Council budget and monitoring impacts on all priorities

RISKS & ASSUMPTIONS

48. Specific risks and assumptions are included in the Appendix. A strategic risk report is also prepared on a quarterly basis.

LEGAL IMPLICATIONS [Officer Initial: KDW **Date:** 27/07/18]

49. Whilst there are no legal implications arising out of this report, the individual components which make-up the finance and performance report will require specific and detailed legal advice as they develop further.

FINANCIAL IMPLICATIONS [Officer Initials: RI Date: 23/07/18]

50. Financial implications are contained in the body of the report.

HUMAN RESOURCES IMPLICATIONS [Officer Initial: MLV Date: 30/07/2018]

51. Key performance indicator outcomes that are specific to the workforce are detailed within the body of the report along with other key areas of performance worth noting. Failure to achieve targets for sickness absence can impact on service delivery to customers and increase costs particularly where cover has to be arranged. HR staff work with managers in service areas to ensure appropriate action is being taken to manage staff absence in an effective and timely way which should have a positive impact on performance. Staff who do not have a PDR will not necessarily have clear targets and therefore may not be

appropriately contributing to corporate, directorate and service targets or having access to learning and development opportunities. An appropriate induction is an important part of the on boarding experience for new starters to the organisation and can influence staff retention rates thereby reducing recruitment costs. Increasing completion of training deemed mandatory ensures that staff are provided with the appropriate knowledge in certain topics which should help to mitigate risks, reducing possible breaches and other potential consequences such as financial penalties. Further consideration is needed to identify effective ways to improve the compliance with timescales for completing casework, this will minimise the impact on affected employees, services and customers as well as any associated costs. Creation of more opportunities for apprentices at all levels is an effective tool in succession planning particularly in services where an ageing workforce is a factor.

TECHNOLOGY IMPLICATIONS [Officer Initial: PW Date: 30/07/2018]

52. There are no specific technology implications in relation to this report. However, technology is a key enabler to many of the individual components included within the report and accompanying 'Delivering for Doncaster' booklet. Digital Transformation & ICT must always be involved via the technology governance model where technology-based procurements, developments or enhancements are required. This ensures all information is safe and secure and the use of technology is maximised providing best value.

HEALTH IMPLICATIONS [Officer Initials: RS **Date:** 26/07/2018]

53. This report provides an overview on the work of the council and as such the whole of the corporate performance contributes to improving and protecting health. Specific health implications are addressed in each section. Much of the information is presented as summary data and as such the author should be conscious that this may hide inequalities within the data presented.

EQUALITY IMPLICATIONS [Officer Initial: SWr **Date:** 19/07/18]

54. In line with the corporate approach for compliance against the Equality Act 2011 due regard must be shown across all activity within the Council. As the performance report draws together a diverse range of activities at a strategic level a due regard statement is not required. All the individual components that make-up the finance and performance report will require a due regard statement to be completed and reported as and when appropriate.

CONSULTATION

55. Consultation has taken place with key managers and Directors at the Directorate Finance & Performance Challenge meetings and Capital Monitoring meetings.

BACKGROUND PAPERS

56. Not applicable.

REPORT AUTHORS AND CONTRIBUTIORS

Louise Parker, Head of Performance and Service Improvement

Tel: 01302 737006, E-mail: louise.parker@doncaster.gov.uk

Faye Tyas, Head of Financial Management

Tel: 01302 862606, E-mail: faye.tyas@doncaster.gov.uk

Debbie Hogg Director of Corporate Resources



Delivering for Doncaster 2018-19 Quarter 1



Contents

1.	Introduction	Page 3
2.	Living	Page 4
3.	Working	Page 8
4.	Caring	Page 12
5.	Learning	Page 16
6.	Connected Council	Page 20
7.	Workforce	Page 21
8.	Finance Profile	Page 22





Introduction

Doncaster Council strives to provide the best services for people living in, working in and visiting Doncaster. To ensure we continue to improve, and find where we need to improve, we produce this 'Delivering for Doncaster' booklet that is reported and discussed at Cabinet every quarter.

The report is organised by our Priority Themes:

- Living
- Working
- Learning
- Caring
- Connected Council

Each Theme is structured to show:

- How we are getting the basics right This is our performance against a set of key service standards that we believe matter to the communities we work in and communicate with. These have been identified in conjunction with our Elected Members who represented the people in their constituencies.
- Performance against the priorities identified in our Outcomes Framework. These are our goals to improve the

lives of people living, working or visiting the borough.

 Progress on our Transformation and Change Programmes. These are projects and programmes that we deliver with our partners and make up the Doncaster Growing Together Portfolio.

Understanding the performance symbols

The direction of travel looks at whether things have improved, stayed the same or become worse. The purple arrow is the preferred direction of travel. The blue arrow is long trend and shows the current value compared over the last three years.



1 improvement	Same as last time	♣ ♣	getting worse	

Per	formance	Finance			
	OK – Performance on target	An underspend of less than 3% or an overspend of less than 0.5%			
<u></u>	Warning – Performance mostly on target	An underspend of less than 5% or an overspend between 0.5% and 1%			
	Alert – Performance below target An underspend of more than 5% or an overspend of more than 1%				
	Information Only – These performance indicators do not have targets				
?	Unknown – These performance indicators are unable to assess a traffic light rating due to missing data.				

The longer term health outcomes in this theme such as healthy life expectancy and physical activity levels are lower than national benchmarks and it is acknowledged that improvements in these measures may take years before we see significant changes.

The **Get Doncaster Moving (GDM)** Programme has a vision of 'Healthy and vibrant communities through physical activity and sport'. This programme will help public, private and voluntary sectors work together so that physical activity becomes an easy and accessible choice for all.

The borough of Doncaster had some of the lowest rates of physical activity in the country, the Get Doncaster Moving programme moves at pace with monies being released to enable staffing posts to support the programme to be appointed. Funding has been secured through Sport England and this has enabled us to commission quality research and a whole system review, which allows us to understand better who is supporting sport and physical activity across the borough.

Doncaster has performed well in the latest release of the Active Lives Survey, which shows an increase in levels of Physical Activity, 67% of people over the age of 19 doing 150 mins of activity per week.

The Tour de Yorkshire returned to Doncaster for the second time this May with a Stage 1 finish on the 3rd May and Stage 2 passing through Conisbrough and Mexborough on the 4th May, with 50 ,000 people standing road

side across the borough to watch the riders.

In order to ensure that the housing needs of our residents are being met, the Housing (Homes for All) Programme

has been established. We recently mentioned that Doncaster Children's Trust, St Leger Homes and the Council are working together to deliver council owned facilities where young people leaving care could live and learn valuable life skills until securing independent housing arrangements.

In addition to the site already up and running in Cantley, a site has been identified and plans are being developed. We will keep you informed on how this progresses.

Vibrant Town Centres

The Integrated Town Centre Management Team, made up of council officers and wider partners, continue to support homeless and vulnerable people whilst working closely together to ensure antisocial behaviour is not tolerated.

Although England lost to Croatia in the semi-finals of the World Cup a big 'Thanks' goes out to the clean-up team from Street Scene for the 'STERLING' job they did after each and every wonderful celebration. With other enhancements and improvement works contributing to the look and feel of the town centre, such as work at the station forecourt, footpath repairs and businesses taking pride in the

shop fronts, things are set to get bigger and better in the future.

Works are well underway at the Wool Market and the newly revamped space is set to open in spring 2019. Despite the disruptions we were still able to hold a successful key event (Delicious Doncaster) in the Market - bigger and better things to come in future years. Feedback from businesses around the market and those in the Frenchgate Centre was really positive, telling us that the success of the event has also benefited them, experiencing better trading over a bank holiday weekend than normal. Footfall throughout the town was up and the



feedback from the crowds was equally positive as they were impressed by the number, quality and variety of stalls. It really was great to see Doncaster busy with so many people enjoying the Festival atmosphere in the sunshine.

Doncaster is a borough with a great cultural offer, and we are definitely going through a time of growth in our plans for more high quality arts and culture. We also have in place our first **Arts and Culture Programme Board**, reporting into Doncaster Growing Together. In this way, cultural commissioners receive the full benefit of arts and culture given the priority it deserves.

We have commissioned Hull UK City of Culture to review our plans for the future and provide a route for increasing visibility and quality of arts and culture in the borough.

We have a new online resource for creative people and organisations to promote, share and search for information about local events, practitioners and venues. Creative Doncaster has been developed by our cultural partnership, and is the go-to place for people to find out about what's

happening across the borough, in local communities, and at arts venues, see <u>Creative Doncaster</u>. We also have a place for arts practitioners and education providers to develop arts and cultural opportunities for children and young people <u>- Doncaster Cultural Education Partnership</u>

During Q1, 3 of our normally high performing environmental services have fallen below target. Household recycling rates fell to 46% against a targeted 47%, whereas the cleanliness of land and highways has continued its recent decline and sits at 91% against a targeted 95%. Grass cutting saw a significant drop from quarter 3 and quarter 4 last year to 85% against an 89% target at Q1

We are scoping out a further programme on Environmental Stewardship that will be developed later in 2018-19 which will explore how we can improve our local environments and also contribute to wider environmental issues such as air quality and Climate change.



Service Performance getting the basics right





90.63%

of sampled land and highways meet the required standards when assessed for cleanliness levels

(TARGET 95%)

Percentage of road surfaces that are maintained



Principal classified road surface

98%

(TARGET 98%)

A

Non-principal classified road surface

97%

(TARGET 96%)

O



85%

of grass cutting works completed against programme



(TARGET 89%)

Outcomes Framework			Qu 1.5/16 16/17 17/18 18 1,170 1,057 1,173 2 1.1 2.1 2.7 0 0.1 0.2 0.3	Current Quarter	Aspiration	Actual direction	Frequency Quarterly	RAG	
Outcomes Framework	14/15	15/16	16/17	17/18	Q1 18/19	Target	of travel	Annual	KAG
The number of Net Additional Homes built	772	1,170	1,057	1,173	243	TBC	•	Quarterly	20
Numbers accepted as being homeless and in priority need- Total per 1000 pop	1.4	1.1	2.1	2.7	0.7	TBC	•	Quarterly	20
Number of households/ People in Temporary Accommodation per 1000 pop	0.1	0.1	0.2	0.3	0.3	TBC	1	Quarterly	1
Percentage of adults achieving at least 150 minutes of physical activity per week	50.9%	52.6%	58.6%	67.4%	-	TBC	1	Annual	②
Healthy Life Expectancy at birth (years) for Females	61.0 yrs	61.9 yrs	-	-	-	TBC	1	Annual	200
Healthy Life Expectancy at birth (years) for Males	59.7 yrs	59.6 yrs	-	-	-	TBC	1	Annual	1
Life Satisfaction Survey (ONS Well Being)	7.51	7.74	7.63	-	-	TBC	1	Annual	1
The % change in population over the previous 5 years	1.4%	1.4%	1.6%	2.0%	-	TBC	1	Annual	200
CO2 emissions per capita (tonnes)	7	6.8	6.7	-	-	TBC	1	Annual	200
Utilization of outdoor space for exercise/health reasons	17.1%	19.3%	-	-	-	TBC	1	Annual	1
Heritage Local Authority Index Ranking (RSA)	-	315	313	319	-	TBC	1	Annual	1
Children under 19 living in households whose income is below 60% of the median household income	24.1	21	-	-	-	TBC	1	Annual	20



Average number of days

21.08



to process new Housing Benefit claims

(TARGET 25)



45.8%

Recycle rate for household domestic waste



(ANNUAL TARGET 47%)

figures relate to Quarter 4 2017-18



85%



of fly tips investigated and removed within 5 days from public areas

(TARGET 85%)

Doncaster Growing Together how we are transforming and changing

TOWN CENTRE PROGRAMME

The vision for Programme is:

bringing life and energy to our markets and town centres.

'There will be a new way of managing the day to day operations of the town centre through an integrated, multi-agency Urban Centre Team. The Urban Centre team will be visible in delivering a safe and clean town centre where everyone feels welcome and able to explore the diverse, co-ordinated range of events, animations and enterprise that will be on offer; supporting the delivery of the Urban Master Plan providing confidence for future, inclusive growth and new investment —

GET DONCASTER MOVING PROGRAMME

This programme has a vision of

'Healthy and vibrant communities through physical activity and sport'.

The programme will be centred on five themes that are Sport, Cycling, Walking, Dance and Parks & Open Spaces and will focus on three priority groups — Low Incomes, Inactivity and Children & Young People.

The programme brings together partners from Sport England, Yorkshire Sport Foundation, DCLT and EXPECT Youth, to name a few.

HOUSING PROGRAMME

The programmes vision is

'Residents are able to access suitable accommodation that meets their needs and aspirations. Sustainable options exist throughout all housing tenures, and homes in the private rented sectors are managed by high quality housing providers. Residents are able to live in safe, healthy and connected communities within vibrant and well-managed neighbourhoods'.

The programme will be centred on five themes which are Housing Delivery, Care Leavers Accommodation, Older Peoples Housing, Homelessness & Rough Sleeping and people with learning and Physical disabilities.

ARTS CULTURE AND CREATIVITY PROGRAMME

The programme vision is;

To see all people who live, work, study and visit Doncaster taking part and enjoying great cultural experiences.



Work continues to improve Doncaster's economy with the fundamental aim that Doncaster and its peoples thrive. In recent months we have seen real improvements to the lives of people who live and work in Doncaster, the place and its skyline is changing; recent decisions by Government on the construction of a University Technical College coupled with the mobilisation of private sector investment (360 Media), are starting to have a real impact on our DGT aim of achieving a productive economy, which ultimately benefits everyone.

Within Team Doncaster we are looking at the best way to support quality job creation in the borough. The evidence suggests that the emphasis should be on supporting the following key sectors to achieve the desired levels of growth required: (Engineering & Technology; Materials; Mobility; and Creative & Digital) To place this in real life context a 1% growth in these sectors equates to £500m into the local economy per year.

Headlines for the quarter include:

- Funding has been approved which moves us closer to the delivery of a "truly transformational" film television studio in Doncaster. The scheme will incorporate a film and TV studios, a visual effects production facility, a film and TV training academy and a hotel and events business.
- As well as delivering over a 1000 jobs at the 360 Degrees Media studios, the scheme could also create countless opportunities in the supply chain, drive economic growth at an annual GVA input of £62million and provide realworld training opportunities for our young people.
- Alistair Maclean-Clark, chief executive of 360 Degrees Media, said: "Ever since we first visited South Yorkshire we knew there was potential for a game-changing project here and we are delighted that the SCR, as well as Doncaster Council and DN Colleges Group, have backed our vision for High Melton."

"We want to pioneer a European first for media that

brings together training, production, post-production and innovative tech on one site, offering film and television makers an end-to-end service and a creative ecosystem that will reinforce and help to build all the existing creative industries in South Yorkshire."

- The project has attracted widespread publicity and support from Team Doncaster partners and will be a major asset to the borough.
- Achieving a vibrant creative sector in the borough has taken a massive step forward



Phase two of Great Yorkshire Way officially opened for traffic on Friday 15 June 2018. It completed the high quality direct link between the M18 and Doncaster Sheffield Airport and also White Rose Way and Lakeside, providing a gateway to the site of the new National College for High Speed Rail. By shortening journey times and reducing congestion along this corridor, development will continue to accelerate and the connections between businesses and people needed to drive Doncaster forward will continue to flourish. The road will boost our economy by improving airport to iPort business connections and stimulate greater investment in-to the City Region, creating hundreds of local jobs

CPRF Nortuner Vivy
Phase 2

Donnester Sherheis
Arport

A pivotal link in our approach to Inclusive Growth is to make sure that local people have the opportunity to access the jobs created in the area as a result of economic growth.

It was therefore exciting news when the Department for Education announced that a new University Technical College (UTC) will open in Doncaster in September 2020.

The UTC will specialise in the "latest rail engineering techniques, coding and 3-D design skills", helping to meet the needs of our local economy.

The UTC will provide an innovative technical education for 13-19 year olds, working in partnership with leading national and local employers and will provide "a strong mix of academic and technical-based study"



Quarter 2 is of crucial importance to Doncaster and the Working Theme; the production of an Inclusive Growth Plan will provide the strategic framework for ensuring we achieve our aim of ensuring economic growth is more equally distributed, community participation in the adoption and shaping of this document is therefore essential





Service Performance getting the basics right



87.5%



Processing of planning applications: Major applications

(TARGET 70%)





of Licensing Act (2003) applications processed within statutory timescales

(TARGET 100%)

Outcomes Framework				Aspiration Target	Actual direction of travel	Frequency Quarterly Annual	RAG	
o a comes maniemon	14/15	15/16	16/17	17/18				
Number of Enterprises in Doncaster per 1000 population	26.5	30.2	30.9	-	TBC	1	Annual	-
Exports (£) per employee	5,410	-	-	-	TBC	-	-	-
Employment Rate in comparison to national average	67.9%	71.9%	71.6%	72.7%	TBC	1	Quarterly	
Number of Jobs in Doncaster	112,578	120,291	120,000	-	TBC	1	Annual	-
The number of Advanced Apprenticeship starts	1,340	1,330	1,280	-	TBC	-	Annual	-
The number of Advanced Apprenticeship achievements	672	660	750	-	TBC	1	Annual	-
% of Working age Pop claiming Out of Work Benefits	12.5	11.8	11.1	11.0	TBC	-	Annual	-
% of residents in highly skilled occupations	32.6%	36%	31.3%	34.9% (Q3)	TBC	1	Quarterly	-
% employed in Knowledge Intensive Services or High-tech Manufacturing Industries	4%	4.2%	3.9%	-	TBC	-	Annual	-
Wage Rates (weekly full time – resident based)	£482.80	£467.00	£479.10	£479.40	TBC	1	Annual	-
20th Percentile Wage Rate for Residents	£317.80	£310.50	£326.30	£335.50	TBC	1	Annual	-
GVA per employee	£46,120	£46,800	£48,490	-	TBC		Annual	-



97.23%



of non-domestic rates collected

(TARGET 97.05%)



14.9%

of people with a learning disability have been helped into work



(TARGET 6.3%)

Doncaster Growing Together how we are transforming and Changing

INCLUSIVE GROWTH PROGRAMME

Brexit, Brexit, and Brexit: Despite the shadow of Brexit hanging over the nation and creating a high degree of uncertainty for businesses and investors alike, Team Doncaster continues to champion the ethics and reforms contained within the Doncaster Growing Together to ensure that Doncaster and its people thrive. We have evidenced in recent months a strong trajectory of Inclusive Economic Growth, the recent decisions by Central Government on the situation of a University Technical College and a significant investment proposition from 360 Media demonstrates real tangible improvements to the lives of people who live and work within Doncaster.

We have a growing economy (£5 billion annually), with strong growth in rail, engineering, tourism and logistics, Doncaster is fast becoming a strategic heartland for a number of business sectors, coupled with being in the top ten for business starts and private sector growth; top 4 of most improved Local Authorities for good economic growth; whilst obtaining significant levels of investment from the private sector (Amazon, Next, Polypipe, Thales, Hitachi to name but a few), Doncaster economic trajectory is gaining real momentum.

Within Team Doncaster we do not wish to merely stop there; the production of an Inclusive Growth plan in quarter 2 will help frame the level of our ambition, thus providing the strategic framework for ensuring we achieve our aim of ensuring economic growth is more equally distributed, community participation in the adoption and shaping of this document is therefore essential, that is why the proposed consultation exercises to be carried out within September and October 2018 are key.



CARING Residents live safe, healthy, active and independent lives

Joint Commissioning

Following the signing of an agreement between Doncaster Council and Doncaster Commissioning Clinical Group ioint commissioning arrangements are in the process of being established. This will enable teams to work more closely together to provide health and social care services which will deliver better results for residents and transform services in the long run.

Early work has focused on areas where joint working will have a big impact, such as:

- the development of integrated neighbourhood teams - this links to the development of primary care Local Care Networks.
- Developing a Single Point of Access to improve people's access to services, whatever their age

A number of other areas are taking a joint working, partnership approach:

Starting Well

Is focused on the delivery of health and social care support for children and families, with an initial focus on the 'first 1001 days' through pregnancy up to age 2. Improvements have been made to the

Family Information Service. This is a directory of all the services in Doncaster that can be used when you work with families. It is also available for parents or young people to use themselves, when facing almost any family problem, large or small. From day care and early learning to schools and alternative education; from midwifery and health visiting to mental health, and from advice on parenting to family support and adult learning to employment opportunities.

Vulnerable Adolescents

A workshop in June brought together staff working in children's and adult services to explore the issues and challenges faced by the most vulnerable children and young adults. Work has started to analyse the services accessed by Children and Care and those with Special Education Needs and Disabilities who may need support from both adult and children's services up to the age of 25.

Complex Lives

Focuses on people whose lives are affected by a combination of homelessness, rough sleeping, drug and alcohol addiction, mental ill health, poor physical health – often

connected to childhood trauma or other major life events.

Staff from the Council. Town Centre Management, St Leger Housing, Health voluntary sector providers of

support and accommodation have been meeting together on a fortnightly basis to co-ordinate wrap-around support for this group of vulnerable people,

Intermediate Care

Is an area where work is more advanced and starting to have an impact. Intermediate Care promotes faster recovery from illness, preventing unnecessary acute admissions and premature admission to long term residential care, and supporting timely discharge from hospital - with a focus on maximising independent living.

The new Integrated Digital Care Record went live in June. This enables professionals across Doncaster to access appropriate patient information and move away from paper records, which can only be stored in one place and viewed by one person at a time. This will enable the council, health and social care, mental

health, pharmacy and out of hours services to make more informed decisions to improve outcomes for patients

Learning Disability

Information is being brought together from a range of partners to inform development of a new Learning Disability Strategy. Reviews are currently underway of how care is currently provided and what support could be provided to enable those who can and want to have more choice and control over their care to live more independently.

Urgent & Emergency Care

Is focused on helping people who need urgent care to get the right advice in the right place, first time and ensuring that adults and children with more serious or life threatening emergency needs receive treatment in centres with the right facilities. This involves strengthening connections between all urgent and emergency care services. The area of focus is gaining a greater understanding of demand across the whole system and identifying areas where improvements can be made to patient care and the system as a whole.

Case Studies:

People with learning disabilities in Doncaster are set to be given more choice, control and independence in their care following a commitment from the council and its partners to review all current services. Working with its health partners, the council wants to focus on giving people with learning disabilities a better quality of life through a more personalised approach to care and services.

One such resident who is already benefitting from an alternative type of care is 69-year-old Alice Smith, who has Down Syndrome. Alice was previously living in a residential home for people with learning disabilities but had the opportunity to move into a supported living scheme, where she has transformed from being shy and isolated, into a much happier and more independent person.



Abigail Harker, Service Manager at Alice's supported living scheme, added:

"The changes we've seen in Alice in just a year of being with us are astounding. When she came to us, she was very used to being restricted by what she could and couldn't do in residential care. Over time, we've been able to find out what Alice enjoys, and the changes that would allow her greater independence and a much better quality of personalised care."

"It's the small changes that have improved Alice's life, such as the freedom to get up and make a cup of tea and take it to her bedroom when she feels like. Something as simple as this, rather than having to follow set times for refreshments, or drink them in a certain area, has helped Alice hugely. We've even taken her to see her favourite show, Loose Women, live during an overnight trip to London, and worked with her to decorate her bedroom to truly reflect her personality and give her a space to be proud of. She is much happier and is thriving in her new home

Service Performance getting the basics right



86%*

of people who feel that service have made them feel safe and secure

(TARGET 85%)

*Provisional figure





84.4%

of adults with a learning disability who live in their own home (TARGET 78.6%)



Compliments | Dissatisfaction

20

27

.

77.3%

of carers are involved in, or consulted on, decisions about the person they care for (TARGET 70.6%)

Outcomes Framework					Current Quarter	Aspiration	Actual direction	Frequency Quarterly	RAG
Outcomes Framework	14/15	15/16	16/17	17/18	Q1 18/19	Target	of travel	Annual	INAG
Delayed Transfers of Care from Hospital (all) per 100,000 population per day (BCF)	6.2	6.0	8.1	7.2	3.2* (MAY)	TBC	1	Monthly	②
Rate of Children in Need per 10,000 population	357.08	353.15	390.80	435.63	432.26	TBC	•	Quarterly	20
Emergency Admissions (65+) to Hospital per 100,000 population	28,243.255	30,114.406	30,887.794	29,803.78	-	TBC	1	Annual	<u> </u>
A&E attendances per 100,000 population	35,254.64	34,299.82	36,122.24	37,477.65	-	TBC	1	Annual	20
Requests for Support for Adult Social Care per 100,000 population	-	-	-	754.13	830.57	TBC	•	Quarterly	20
Rate of Children in Care – Number per 10,000 population	-	-	-	86.54	88.99	TBC	•	Sept '17	20
Permanent admissions to Residential and nursing care homes per 100,000 (65+)	1084.8	890.1	753.8	707.3	113.8	TBC	1	Quarterly	②
Proportion of older people(65 and over) who were still at home 91 days after discharge from hospital into reablement/rehabilitation services	81.8	81.9	81.8	81.5	87.9	TBC	1	Quarterly	②
Overall satisfaction of people who use service with their care and support.	64.7%	64.4%	63.2%	62%	-	TBC	•	Annual	
Proportion of people who use their services and their carers, who reported that they had as much social contact as they would like	38.9%	44.5%	43%	-	-	TBC	1	Annual	_
Preventable deaths in local population (Mortality Rate per 100,000)	222.3	222.7	-	-	-	TBC	•	Annual	200



28.2%







of people who find information about services easy to find

(TARGET 65.5%)





(TARGET 2%)

Doncaster Growing Together how we are transforming and Changing

PLACE PLAN PROGRAMME

The vision for the Doncaster Place Plan is -'Care and support will be tailored to community strengths to help Doncaster residents maximise their independence, health and wellbeing. Doncaster residents will have access to excellent community and hospital based services when needed'

This is a very complex change involving a number of organisations including Doncaster Council, NHS Doncaster Clinical Commissioning Group, Doncaster and Bassetlaw Teaching Hospitals NHS Foundation Trust, Doncaster Children's Services Trust, Doncaster Local Medical Committee, Primary Care Doncaster, Flyde Coast Medical Services, Rotherham Doncaster and South Humber NHS Foundation Trust, St Leger Homes. Seven areas have been agreed for the initial focus for bringing services together.

Starting Well:

- First 1001 days (from conception to age 2)
- Vulnerable Adolescents

Living Well:

• Complex Lives (homelessness, rough sleeping, addiction)

Ageing Well:

• Intermediate Care (preventing admission to hospital and residential care)

All age:

- Learning Disability
- Urgent and Emergency Care
- Dermatology (transfer of some services from hospital to community settings)

LEARNING Residents have the knowledge and skills for life, creativity and employment

We have had a busy quarter delivering projects and programmes aimed at improving the education for children and young people across the borough. Below is a small snapshot of our highlights during the first quarter of 2018-19.

Our provisional Key Stage 2 results in age related Reading Writing and Mathematics saw some excellent improvements rising 7% points on previous year

improvement School in Doncaster secondary schools - Through the Opportunity Area programme, plans have been developed to carry out a series of curriculum reviews across the secondary schools in Doncaster - focussing on maths, English and science. The reviews will lead to an action plan to further improve the quality of teaching in these core subjects. The first phase started this term and will continue into the autumn term. Further funding is planned for schools to deliver their action plans and will look at how we do this as the reviews get underway.

> Post 16 Education was launched on the 24 May. Local teachers, head college principals and senior leaders from multi academy trusts

have engaged in developing a borough wide response to the review. The review recommends: The response of the sector has been hugely positive and school headteachers, college principals and senior leaders in multi academy trusts are working together to implement the findings of the review. The Opportunity Area team are facilitating this sector collaboration. The ambition is to have an agreed proposal for a new post 16 offer by October 2018.

Careers Education and Advice

Improving the quality of careers education and advice is a key objective of the Opportunity Area programme and a number of initiatives have already been supported to bring this about. £190,000 has been allocated to create a careers hub, building on the Enterprise Advisor network that is already in place in Doncaster. This will fund a careers hub lead to work with the enterprise coordinators to support schools in meeting the Gatsby benchmarks and funding for career leader training. The Opportunity Area partnership board will be looking at what additional support to provide to schools and colleges through the hub, and we'll be able to tell you more about that next time. The Opportunity Area programme is also investing in an open data

sources careers advice web based tool (a website or an app) to help young people and their parents research the options in Doncaster. This should mean that young people have access to more accurate and up to date data and a more personalised, interactive approach to providing future careers information.

Extra-curricular **Activities** for **Disadvantaged Children and Young People**

In total, over £2.7m of Essential Life Skills funding has been made available in Doncaster, through the Opportunity Area programme. The aim of this funding is to boost the development of non-cognitive skills for disadvantaged children and young people such as teamwork, confidence and resilience.

In 2018/19, activity funded through the Essential Life Skills programme will be available for children and young people in Doncaster schools. EXPECT Youth will draw together a menu of activities that they will share with schools. This will make clear how schools / pupils select these activities and the logistics for getting pupils signed up. More information will be available soon but in the meantime if you have any questions



you can
Doncaster.OA@education.gov.uk

email

BIG

PICTURE

LEARNING

New Schools in Doncaster

In the last couple of Delivering for Doncaster booklets, we told you about the new 'Big Picture Learning' (BPL) and Communication and Interaction Schools which are in progress for Doncaster. Just to recap, the Big Picture Learning approach has come over from

the USA as a great model of learning that focuses on the individual student and delivers a curriculum based on the passions and interests of that individual. Doncaster is trail blazing this exciting initiative as the first of its kind in the UK! The BPL learning model will provide not just improved outcomes for the young people but social impact benefits across the wider area.

The school is being delivered in partnership with the Big Lottery Fund's 'Life Chances Fund' and a Social Investor, Big Issue Invest. The benefit of this approach is that the Social Investor puts in money upfront then the money paid back to the Investor is dependent upon the achievement of set

outcomes such as high levels of attendance and attainment.

The aim is for the Big Picture Learning school to be open and accepting students from January 2019. We have now started recruiting the teachers and developing the curriculum and referral processes. Children and young people have been involved and will continue to be so to help us to co-design the school and the way it will deliver learning.

Doncaster Council will be working to ensure that the BPL learning model is sustained beyond the 6 years and becomes part of the ongoing future options for children and young people with additional needs in Doncaster.

As for the Communication and Interaction school, we are just awaiting approval of the funding and surveys into the land of the proposed site are being undertaken. Once we have established the funding and confirmed the site, it will be full steam ahead on this exciting new addition to Doncaster's education opportunities.

Never miss a day of school

All young people are entitled to a quality education that is flexible enough to respond

to their own personal needs. This remains at the heart of what we are striving to do in Doncaster — to make improvements to ensure all young people have the greatest chance of going to school every day to receive a quality education that helps them to achieve their ambitions in life.

Whilst behaviour and attendance remain an issue in Doncaster, we are working hard to deliver improvements. The council has reviewed the provision and processes aimed at supporting those with behaviour problems and has published a new vision and three year plan, which includes developing our range of providers and specialist provisions, building a high quality offer of outreach support to schools and children and the development of stronger processes for minimising exclusions and mobility out of schools.

We will have clearer policies and processes for addressing issues such as absenteeism and exclusions and stronger expectations of schools in relation to policy and practice. We are developing a new range of alternative provision within Doncaster which will improve engagement and expectations. Our aim is that no child misses a day of education through factors that we can control.

Service Performance getting the basics right



Uptake of free school meals

82.5%

(TARGET 79.08%)





of children are seen within appropriate timescales

(Children in need/Child protection plan/Children in care)

(TARGET 80%)





Percentage of children accessing their entitlement to free childcare

2 year olds **75%** (TARGET 80%)

3 and 4 year olds **98%** (TARGET 99%)

Special Education Needs Team

90.14%

of Education, Health and Care plans issued within 20 weeks

(TARGET 100%)

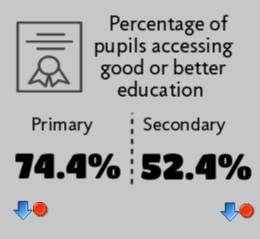


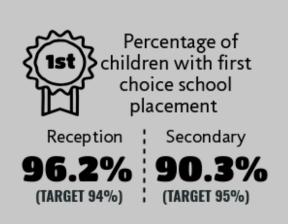
100%

of Early Year providers rated Good or Outstanding by Ofsted



Current Current Actual Frequency Quarter **Outcomes Framework** Year **Aspiration** direction Quarterly **RAG** Q1 Target 14/15 15/16 16/17 of travel Annual 17/18 18/19 18/19 44.9% 44.5% 44.5% 47.9% TBC Annual Achievement of a Level 3 qualification by the age of 19 63.8% 69.7% 70.2% 70% 70% 70% TBC % of children with good level development Quarterly 44.2% 47.2% 40.8% TBC % of people who are qualified to level 3 or above (16-64) 45% Annual Attainment 8 Score (GCSE Attainment) 44.2 46.9 43.6 TBC Annual 9.84% 23.9% 22.6% TBC Persistent absence of children in care in Secondary Schools (% Full Year) Quarterly 17.5% 19.3% TBC Persistent absence in Secondary Schools (% Full Year) 17.9% Quarterly









Doncaster Growing Together how we are transforming and Changing

EDUCATIONAL INCLUSION PROGRAMME

This programme is developing the most appropriate provision for disadvantaged and vulnerable children and young people aged 0-25. The programme is made up of three projects:

- Attendance and Behaviour a new behaviour strategy is in development and a project around improving school attendance in conjunction with partners is in progress.
- Big Picture Learning We were successful in our application for a Social Impact Bond application to fund the development of the new Big Picture Learning School. We are now busy working on the design of the building, the admissions policy, curriculum and teacher recruitment.
- SEND A review has taken place to look at high needs provision in order to make improvements. A venue for the New Special Communication and Interaction School has been finalised and the plans are being finalised for the development of the school.

SOCIAL MOBILITY OPPORTUNITY AREA PROGRAMME (SMOA)

Doncaster is one of 12 designated Opportunity Areas across the country where Department for Education (DfE) funding will be spent, with the aim to improve social mobility. This is all about helping Doncaster children to get the best start in life, no matter what their background. The Opportunity Area Delivery Plan was agreed with DfE Ministers including the Secretary of State and published in January with an official launch event taking place in April. In developing the plan, strong relationships have been built with local stakeholders. This work is continuing with the development of detailed delivery plans across the four priority areas: Solid Foundation for all children, Teaching & Leadership at secondary, No Career out of bounds and Opportunities for all.



CONNECTED COUNCIL

Customer Services initial contact with the

137,642

broken down as follows:















67,899





The average number of days lost through sickness absences per employee is

(target 8.5 days)



The average number of days to process a new Council Tax Support Application is

(Target 25 days)







'Freedom of information' requests are responded to within timescale (target 100%)



of spend is with **Doncaster companies**

£28m from a revenue spend of £38.3m

(target of 70)

The Council continues its journey of significant transformation and to ensure our priorities are achieved and we deliver for Doncaster it is vital that we have the right people, with the right skills, working in the right way; and a working environment where our workforce are inspired to give their best and are motivated to be part of 'Doncaster Growing Together' success; therefore a range of opportunities have been developed from inducting managers well so they set off on the right path, to bitesize sessions around resilience, having difficult conversations and improving coaching skills to help staff help themselves.

The Performance and Development Review (PDR) Scheme continues to provide a useful mechanism to ensure staff are performing well and have appropriate development to fulfil their roles effectively. As at the end of guarter 1, 88% of people managers had completed a PDR against a target of 95%. Improvements need to be made in this area so staff are clear on their objectives and they receive the current and future development they need.

Managing staff health and wellbeing is a key aspect of the Council's performance management framework. Performance at quarter 1 for sickness absence was 9.19 days, slightly above the corporate target of 8.50 days per FTE (full time equivalent). However 80% of employees have achieved 100% attendance within quarter 1 compared with 74% of employees in quarter 4.

The number of customer services initial contact with the public (online, phone, face to face) were reported at 137,642 a significant drop on the 158,508 reported last quarter. We continue to see an increase in the number of calls received. The changes in waste and recycling contract and a number of staff leaving has resulted in 35% of customer services phone calls being answered within 20 seconds, well below the 80% target, and the average time to answer a call

is 2 minutes 26 seconds. For Quarter 2 we intend to review this measure to better align service standards with resource availability Waiting time at the Civic Office reception is currently 8 minutes 2 seconds, which is well within the 10 minutes target.

73% of local authority spend is with Doncaster companies And suppliers, this equates to £28M





OUR WORKFORCE

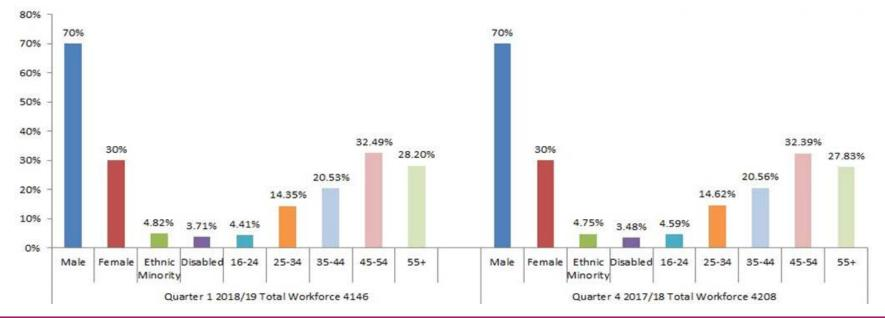
Our workforce profile compared to last quarter remains relatively the same mainly due to continuing low turnover rates of 1.64%. This does present stability for the council and its employees but it also presents challenges when addressing issues around our diversity and age profiles, particularly underrepresented in the lower age levels, with minor reductions in the first 3 lower age brackets as shown in the table below. Our gender balance remains the same from last quarter, however we have

seen a small but positive increase in the number of ethnic minority and disabled employees. Therefore emphasis continues to create more job opportunities for apprenticeships from entry level through to degree level and deployment of graduates.

Despite turnover rates continuing to be low, critical skills gaps now and for the future still need to be systematically identified and addressed; which sometimes requires additional support through the use of temporary resource. This needs to be

balanced against the demand for specific skills, building short term capacity and levels of spend in this area. Despite a reduction in spend by £0.10m (9%) in quarter 1, high levels of spend are continuing on agency workers, with 57% of assignments being for more than 6 months and 28% for more than 1 year. Longer term workforce planning solutions and different ways of working continue to be developed to reduce usage and reliance of agency workers.

Our Workforce Profile (compared to last quarter shown as a percentage)





FINANCIAL PROFILE

General Fund Revenue Total



- £3.6m overspend projected on £492m gross budget (0.7%).
- It is important to note that this includes the use of considerable one-off funding in Adults, Health & Wellbeing, and without this additional funding, the forecast overspend would be much higher.

Adults Health & Wellbeing



- £0.7m overspend projected on £156m gross budget (0.4%).
- Additional costs of placements in care, specifically through increased activity in home care and direct payments.
- Progress continues to be made against delivery of Transformation Programme and £4.4m saving target with £2.9m delivered to date.
- The transformation programme revenue budget are being supported through the use of temporary grant funding of £10.6m of which £1.6m supports slippage against delivery of cuts, £2.8m adult care pressures, £1.4m the programme and £4.8m mainstream care services. It is possible some of the grant funding will be extended to future years, but this highlights the underlying risks of the current budget position.

Learning & Opportunities C&YP



- £0.5m overspend projected on £53m gross budget (0.9%).
- Key pressures include increased demand for children with disability placements £0.35m (task & finish group set up by the service to review high cost placements to look at ways to mitigate these increases) and Passenger Transport £0.33m (a strategic review of Children's and Adults transport is to be carried out).

Children's Services Trust



- £5.2m overspend projected on £45m gross budget (11.5%).
- The overspend is a continuation of the budget pressures from 2017/18 £3.5m, plus further increased demand pressures in 2018/19 of £0.9m and an efficiency budget reduction of £2m, which are offset by DCST delivering savings of (£1.2m).
- Overspends are Looked after Children £3.4m, Legal & Early Help £0.6m, Family Support Services £0.4m and Support Services and Management costs £0.6m.
- The Council is in discussions with DCST regarding the reasons for the overspend, what actions can be taken to reduce this. and whether any further savings can be delivered in 2018/19.

Corporate Resources



- £0.7m underspend projected on £102m gross budget (-0.7%).
- Mainly salary underspends of £0.52m (£0.12m on-going and £0.40m one-off), with lower level pressures such as lower YPO dividend £0.16m and change over costs for new MFD contract £0.12m off-set by other savings including reduced postage costs £0.06m and increased levels of income and grants £0.13m.
- Key focus on budget management to enable accurate projections of costs and income to be produced and this will continue during the year.

Regeneration & Environment



- £0.1m overspend projected on £118m gross budget (0.1%).
- Waste £0.38m overspend due to recyclate rebate, trade waste income and depot costs.
- Streetscene & Highways Operations £0.51m underspend due to Highways Operations surpluses, Street Lighting energy reductions and Streetscene reduced transport costs.
- Digital Council savings targets of £0.2m are not projected to be achieved - measures to be identified.

Council Wide Budget



- £2.2m underspend projected on £18m gross budget (-19.8%).
- Primarily one-off underspends and savings from pension related budgets £1.80m (accumulation of underspends on pension deficit, prepayment of future service contributions and prepayment of pensions deficit, off-set in part by reduced recharges to schools) and a one-off saving of £0.40m from a release from the Insurance Provision.
- £0.25m has been released from a budget for Additional Leave requirements to fund f0.27m of unachievable Procurement savings.

Reserves

• General fund reserves are £11.7m.

Housing Revenue Account (HRA)

- The revised 2018/19 HRA budget has a balanced budget which includes contribution of £1.7m from balances. A £1.1m underspend is projected at guarter 1 reducing the contribution from balances to £0.6m.
- The main variances are £0.5m projected underspend on overall management expenditure, £0.5m additional rent

Income as a result of lower than budgeted void rent loss (budgeted 1.25%, actual 0.54%) and average rent is higher than budgeted.

Capital Programme

- Capital expenditure projection for 2018/19 £126.9m compared to a budget of £104.7m (£273.3m future years compared to a budget of £205.1m). The higher actual spend in 2018/19 is due to a re-basing exercise for new additions to the programme. £8.5m actual expenditure has been incurred up to end of quarter 1.
- Capital income (receipts) will be in a balanced position if all sales occur at their projected values within the current year. There are a number of high value sales that are scheduled to complete in Quarter 4. If these sales were to slip, into 2019/20, there would be a £14.4m shortfall which would need to be covered by borrowing in 2018/19.

Collection Fund

• The Council Tax Collection Fund is projected to make an in-year surplus of £2.07m, largely attributable to the longer-term

collection rate since 1993 of 98.61% being higher than the budgeted collection rate of 98.0% £1.53m and lower than estimated levels of Local Council Tax Support (LCTS) being awarded £0.55m. After allowing for a planned redistribution of accumulated surplus of £3.38m during 2018/19, the accumulated Council Tax Collection Fund surplus as at 31st March 2019 is estimated at £4.09m, of which £3.46m is attributable to the Council.



0.000

0.020

-13.772



Director Of Improvement

FINANCE PROFILE

	Quarter 1 2018/19
Adult Health and Well-Being Revenue	Gross Net Variance
radio ricaliar aria richi Domig	Budget Budget (£m) (£m) (£m)
Adults Health & Wellbeing Total	155.784 73.923 0.677
Adult Social Care & Safeguarding	92.212 60.027 1.289

- Includes the budgets for people placed in care as well as the social work teams. £4m savings are targeted to be delivered from the service in 2018/19. The forecast overspend consists of the following key items: -
 - Non- residential care (homecare & direct payments) £0.5m due to increased activity and average costs of packages and unmet saving target.
 - Residential Care £0.6m shortfall against saving target as costs and activity have not reduced as planned.
 - DoLs assessment costs £0.5m due significant increased take up of assessments.
 - Extra Care £0.3m due to more complex and costly care being provided per place.
 - Less (£0.4m) underspend on Supported Living mainly due to slippage against the growth funding.
- £2.1m iBCF and Adult Social Care grant funding is being used to bring the overspend down to £1.3m.
 Significant work is ongoing to deliver the saving targets and the forecast overspend is expected to reduce

	Significant work is ongoing to deliver the saving targets and the forecast	overspend is exp	ected to redu	ıce.
	Communities	24.693	13.859	-0.580
•	Vacancies in in-house home care and supported living care and stronger	r communities sei	vices totallin	g £0.5m.
	Director Of Adult Services	6.928	6.928	-0.038
•	Minor staff and running expenses savings.			
	Commissioning & Contracts	12.353	7.159	0.006
•	No significant variances or issues to report. Note placement budgets ha Care to support improved devolved budgeting and control.	ve been transferr	ed to Adults	Social
	Public Health	19.578	-0.277	0.000
•	Savings have been identified. Balance on the Public Health earmarked process following Q1 budget re-alignments of £75k will increase the over			

AHWB Transformation programme is funded from temporary iBCF resources (£6m over 3 years). The projected spend for 18/19, the second year, is £2.18m and funds Programme Managers and Business Analysts, Project Managers, Service Experts and Senior Management delivering the programme.

		Quarter 1 2018/19								
Adults Health and Well-Being Capital		Budget	Projection	Budget Future Years	Projection Future Years	Actual Spend				
		£m	£m	£m	£m	£m				
	Adult, Health & Well-Being Total	7.4	7.5	17.6	17.6	1.9				
No	o major concerns.									
	Adult Social Care	4.5	4.5	13.4	13.4	0.5				
	he main schemes in Adult Social Care are the Ac 2.71m. No variance to budget is projected to date	•	.76m and Disa	bled Facilitie	s Grants (DFG	s)				
	Communities	0.8	0.9	0.0	0.0	0.2				
	ection 106 funded open space improvements/pla brary Schemes. The increase in estimated exper 06 funded open space projects at Q1 (£0.85m) o	nditure from	budget is main	ly due to the	addition of thre	e section				
						icilico.				
	Modernisation and Commissioning	0.3	0.3	2.2	2.2					
10 > Th		0.3 heduled after	0.3 2022 and the	Customer Jo	urney developn	0.0				

• The largest schemes within Public Health is the DCLT capital grant of £1.25m. In 18/19 £0.59m expenditure is anticipated for the installation of the Cycle Track. Awaiting information about the revised plan for the Cycle Track.

Сс	orporate Resources Revenue	Gross Budget (£m)	Net Budget (£m)	Variance (£m)
	Corporate Resources Total	102.334	21.089	-0.658
Ŏ	Customers, Digital & ICT	8.272	5.939	0.086
2	Corporate Resources Director	0.321	-0.018	0.000
	Finance	81.348	5.727	-0.572

funding off-set the £0.16m overspend from the lower than estimated dividend receivable from YPO.

HR, Communications & Executive Office	4.577	3.782	-0.063
Legal & Democratic Services	5.098	3.214	-0.059
Strategy And Performance	2.718	2.445	-0.051

		Quarter 1 2018/19					
0-1	marata Dagayiraaa Canital	Budget	Projection	Budget	Projection	Actual	
Cor	porate Resources Capital			Future	Future	Spend	
				Years	Years		
		£m	£m	£m	£m	£m	
	Corporate Resources Total	6.3	16.4	20.2	42.5	0.4	

- There are no significant issues in this area of the programme at quarter 1. The biggest single item is the allocation for the Investment and Modernisation Fund at £10.53m for 18/19 and is held in Corporate Resources until a specific scheme is approved and the allocation then moved to the appropriate programme. The other main works relate to ICT projects at £5.05m.
- The main variances result from £0.44m of capital receipts being returned to the "central pot" after a review of all ICT projects and the re-profiling of £0.19m into 19/20 for the Servelec scheme in ICT.
 - **Customers. Digital and ICT**

- 2.4
- 2.6
- 0.5
- The majority of schemes are progressing with no significant issues, with a couple of scheme to note. The largest allocations in the area are Servelec £1.4m, ICT Corporate Storage (SAN) £0.80m, ICT Desktop and Mobile Upgrade £0.72m and Networking (WAN) £0.52m.
- The main area of concern relates to Networking (WAN) and the original proposals are being reviewed for value for money and suitability of the YHPSN framework. A reviewed position is expected at the end of August.
- £0.44m of capital receipts have been returned to the "central pot" after a review of all projects and £0.22m for the Servelec project has been re-profiled into 18/19 and are the main reasons for the variances.
- **Finance** 0.7 -0.1
- No significant issues in this area at quarter 1. This area contains the Investment and Modernisation Fund (IMF) £10.53m, Capital Reserve Fund £0.69m and ERP System £0.05m. The IMF and Capital Reserve Fund are allocations of funding held in the Corporate Resources programme and will be vired to specific schemes when they are approved. The ERP System is continually being upgraded and funded by this allocation.
- £10.6m consists of £10.77m of projections for the IMF and Capital Reserve Fund not included in the original CP Budget form and now included in the programme less £0.17m re-profiled into 18/19 for the ERP System.
- **HR, Comms & Exec Office** 0.0 0.5 0.0
- No significant issues in this area at quarter 1. This area of the programme contains the replacement HR/Payroll system that is being jointly procured with Rotherham MBC at an estimated £0.5m. Shows as a variance as was not included in the original CP Budget form.

			Quarter 1 2018/19			
Le	arning and Opportunities; CYP Revenue	Gross Budget (£m)	Net Budget (£m)	Variance (£m)		
	Learning & Opportunities C&YP Total	98.235	53.015	5.723		
	Centrally Managed	7.646	0.343	-0.004		

No significant general fund outturn issues. Dedicated Schools Grant (DSG) for 2018/19 is £0.01m overspend (£0.4m overspend on DCST out of authority placements offset by unallocated contingency budgets held.)

• The projected underspend mainly relates to a net staffing underspend (£0.12m) as a result of the functional review (£0.33m underspend on expenditure less £0.21m of related reductions in grant and traded income).

Commissioning & Business Development 34.139 8.594 0.644

- Children with disability placements £0.35m overspend projected due to increased demand for placements.
- Passenger Transport projected overspend £0.33m. LOCYP are carrying out a review of transport costs to tackle
 the overspend which is mainly due to the increase in costs relating to Home to School Transport for pupils
 attending The Levett School and those pupils placed Out of Area.

Childrens Services Trust 45.448 41.458 5.201

- Doncaster Children's Services Trust (DCST) has supplied their Q1 finance report, which shows that there is a
 projected overspend of £5.2m against the contract with DCST.
- The main areas of over spend are Looked After Children £3.4m, Legal & Early Help £0.6m, Family Support Services £0.4m and Support Services and Management costs £0.6m.
- The main reasons for the over spend are a continuation of the budget pressures from 2017/18 £3.5m, plus further increased demand pressures in 2018/19 of £0.9m and an efficiency budget reduction of £2m, which are offset by DCST delivering savings of (£1.2m).
- The Council is in discussions with DCST regarding the reasons for the over spend, what actions can be taken to reduce this and whether any further savings can be delivered in 2018/19. There is no risk share agreement from 2018/19 onwards (subject to ongoing discussions on governance arrangements) nor do DCST have any reserves therefore the Council has included the overspend in the reported position.

_			Qu	arter 1 2018/	19	
	arning and Opportunities; ⁻ P Capital	Budget	Projection	Budget Future Years	Projection Future Years	Actual Spend
		£m	£m	£m	£m	£m
	Learning & Opportunities - CYP Total	13.0	9.9	26.3	28.8	0.6
	he overall spend to date is very low however this olidays when a significant amount of work is sche		nmon at this pa	art in the finar	ncial year (prior	to school
	Centrally Managed	0.3	0.3	8.0	0.8	0.0
	he £0.25m budget is set aside for emerging scher as been re-profiled into 18/19 and are the main re			mall overspe	nds. Servelec	project
	Commissioning & Business Development	11.1	7.8	23.8	26.3	0.6
	otal around relates to additional Cabaal Diagos CO	Con Cobool	o Condition Du		One Cabaal Day	

• Total spend relates to additional School Places £3.5m, Schools Condition Programme £2.0m, School Roof Programme £0.7m, additional Early Years places for the 30 Hours programme £0.45m, Safeguarding & Access schemes £0.8m and devolved schemes funded and spent directly by Schools £0.3m. The slippage from the original budget relates to revised spending profiles for the new Special School.

Partnerships and Operational Delivery 1.4 1.6 0.3 0.3 0.0

• The total spend includes work on the Starting Well buildings £0.4m, work on SEND Places £0.4m and the new Big Picture Learning building £0.8m. This allocation has increased since budget setting due to the re-profiling of spend from future years on the SEND places.

		Quarter 1 2018/19			
Re	generation & Environment Revenue	Gross Budget (£m)	Net Budget (£m)	Variance (£m)	
	Regeneration & Environment Total	118.337	33.807	0.081	
	Development	10.118	3.849	0.149	
	sures include Digital Council saving £0.09m, Planning Services £0.08m, hare mitigated by savings from staffing vacancies.	Section 38 dev	eloper incor	ne £0.08m,	
	Director Of Regeneration & Environment	0.404	0.363	-0.103	
Unde	erspend due to write-out of £0.1m from balance sheet.				
	Environment	64.237	28.942	0.029	
	Environment	64.237	28.942	0.029	

• Significant overall £0.38m pressure on Waste budgets including £0.19m waste recycling rebate income shortfall, Trade Waste income shortfall £0.13m and unbudgeted NNDR costs of £0.12m. Further work is needed to understand and manage these service pressures.

- Underspends Highways Operations £0.2m additional income forecast on Internal and External works, Street Light Energy forecast £0.2m underspend due to the new energy efficient smartlights, Street Scene £0.16m underspend.
- Smartlight recovery plan may impact on the year-end position (£50k included in the forecast position).

Trading & Property Services

43.577

0.653

0.006

Largest pressure is Markets £0.157m overspend (mainly due to vacant stalls); offset by various underspends
across the service.

		Quarter 1 2018/19				
Reg	generation & Environment ⁻	Budget	Projection	Budget	Projection	Actual
Can	vital			Future	Future	Spend
Cap	llai			Years	Years	
		£m	£m	£m	£m	£m
	Regeneration & Environment Total	78.0	92.5	141.0	184.5	5.8

• In relation to the DN7 project, significant progress has been made on a number of external third party land assembly issues. These issues impact on the spend profile and ultimately create the risk that the SCRIF funding is withdrawn. Change in forecast expenditure are explained in detail below.

Development - Non Housing

26.8

23.6

94 4

99.8

2.1

- Main areas of spend include CCQ Cinema (£1.2m), Doncaster Culture & Learning Centre (£4.6m), Enterprise
 Market Place Phase 1 (£3.2m), Quality Streets (£1.4m), St. Sepulchre Gate/Station Forecourt (£2.6m), Scot Lane
 & High Street Acquisitions (£2.0m), DN7 Unity Link Road (£3.5m), FARRRS Phase 2 (£2.8m) and Strategic
 Housing schemes (£42.5m more detail on these is provided below).
- The spend at Quarter 1 is £2.2m more than the Revised Base Budget mainly due to expenditure re-profiled to later years £5.9m but with £8.1m of new additions or spend brought forward, main variances outlined below:
 - a) CCQ Cinema £1.7m decrease from delays in developing a viable scheme; spend reprofiled to other years.
 - b) Doncaster Culture & Learning Centre £3.5m decrease as costs re-profiled using latest information from Willmott Dixon. No change to completion date.
 - c) Quality Streets £0.7m decrease; £0.2m re-profiled to other years as a result of delays mainly from the SCRIF approval process and £0.5m from the removal of duplicate funding added at Q4 2017/18 and at budget setting 2018/19. £0.5m Local Transport Capital Funding is at risk due to associated spend in 2019/20 being outside the time period of the grant. The priority is to maximise SCRIF funding in 2018/19, which has led to moving the LTCP funded expenditure into 2019/20. The Major Projects Team are exploring potential for extending the period of the LTCP grant with the SCR or resource swaps with funding on other schemes. There is a risk that this might not be possible and the LTCP could be lost.
 - d) Scot Lane & High Street Acquisitions £2.0m increase from a new budget allocation to purchase properties for the regeneration of the town centre funded by IMF.
 - e) Local Transport Capital Pot £0.9m increase from new additions for St. Mary's Gyratory Improvements £0.2m and Urban Centre Masterplan Highways Improvements £0.7m funded from LTCP (£0.5m balance of LTCP allocation added to Quality Streets at Q4 2017/18).
 - f) Enterprise Market Place Phase1 £0.3m increase from surplus budget moved from the Corn Exchange project in Trading & Assets to cover cost of the well and PA system.
 - g) Strategic Housing £4.9m increase (more detail on this provided below)

Development – Housing

37.7

42.4

40.6

77.7

5.1

- Main areas of spend include Council House New Build (£17.5m), Planned Maintenance to HRA properties (£12.8m), and Fire Suppressant Works (£5.1m) (Sprinklers / Lifts / Communal Works).
- £3.16m of resources were re-profiled into 2018/19 from 2017/18: Planned Maintenance to HRA properties (£2.16m), Council House New Build (£0.76m), Others (£0.24m). In addition, funding for Council House new build schemes was accelerated from 2019/20 into 2018/19 to reflect revised delivery timescales.

Environment

1.7

10.2

49

6.1

-2.9

- The main areas of expenditure in Environment are Smartlight £0.8m, other Transport £8.7m and Parks and Pathways £0.4m.
- The changes from the Revised Base Budget are apparent only because Transport schemes approved in the 2018/19 budget were not included in the Revised Base Budget, not because additional schemes have been added or budgets increased.

Trading & Assets

11.8

16.3

1.1

0.9

1.5

- The main areas of forecast spend are Herten Triangle £7.1m, Strategic Acquisition Fund £4.0m, Corn Exchange £2.0m, Vehicle & Plant replacement £1.0m.
- The spend at Quarter 1 is £4.4m more than the Revised Base Budget mainly due to:-
 - Strategic Acquisition Fund £4.0m from a new budget allocation approved in the outturn report
 - Corn Exchange inclusion of £0.4m of additional funding approved in the outturn report, re-profiling £0.3m from 19/20 to 18/19 and transfer of £0.3m to the Wool Market project shown under the AD Development.

	Quarter 1 2018/19			
Council Wide Budgets Revenue		Net Budget	Variance	
	(£m)	(£m)	(£m)	
Council Wide Budget Total	17.784	-70.371	-2.195	
Change Programme	-0.415	-0.683	0.317	

While this area shows an overspend of £0.32m, £0.27m of this is for unachievable Procurement savings which
are being funded by a release from a contingency budget from within Council Wide budgets. This leaves an ongoing overspend of £0.05m from Commercialisation savings that are expected to be delivered but in 19/20.

General Financing/Treasury Management	J	•	7.198	6.572	-0.056
Levying Bodies/Parish Precepts			16.743	16.743	0.000
Other Centrally Funded			13.271	5.580	-2.456

• The overall projection for this area is an underspend of £2.46m, consisting primarily of one-off underspends and savings from pension related budgets £1.80m (accumulation of underspends on pension deficit £1.04m, prepayment of future service contributions £0.63m and prepayment of pensions deficit £0.56m, off-set in part by reduced recharges to schools £0.43,) and a one-off saving of £0.40m from a release from the Insurance Provision.

£0.25m has been released from a budget for Additional Leave requirements to fund £0.27m of unachievable Procurement savings and is shown as an underspend in this area

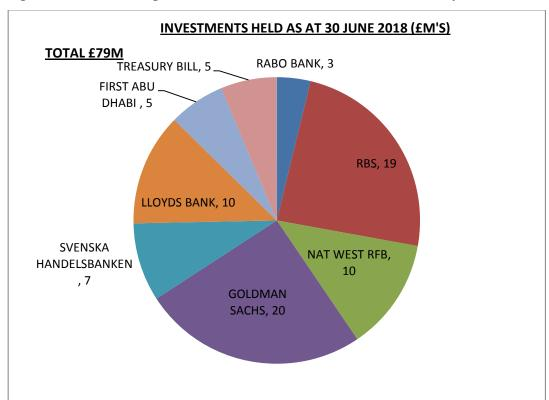
Revenue Costs Ex Capital Programme	-33.732	0.000	0.000
Technical Accounting	9.290	9.290	0.000
Business Rate Retention	0.000	-113.124	0.000
Severance Costs	5.430	5.251	0.000

Treasury Management Update - Quarter 1 2018-19

- 1. The forecast outturn for Treasury Management is an underspend of £56k, due mainly to lower borrowing costs than originally budgeted for.
- 2. As an authority we remain under borrowed by £57m in the long term. It should be noted however, that this position has been temporarily reduced for the next 2 years by the £35m pension prepayment. This unwinds at approx. £18m per year, as temporary borrowing is repaid. Remaining under borrowed relies on utilising working capital and reserve balances to delay taking external debt. This minimises interest paid on external debt but isn't a permanent solution.

Investment

- 3. The investment portfolio can be seen in Figure 1. The investments are a mixture of call accounts for liquidity, fixed rate bank investments, Treasury Bills, Bank bonds and Certificates of Deposit.
- 4. The current average investment rate is a creditable 0.81%, against a benchmark rate of 0.34%, primarily as a result of using strong credit-quality UK Banks such as Lloyds Banking Group and Goldman Sachs International Bank, combined with accessing strong non-UK counterparties via the Certificates of deposit market and making use of the Svenska Handelsbanken call account facility.
- 5. Figure 1: The following chart summarises the Council's investment portfolio as at 30th June 2018.



6. Officers can report that no investment limits have been breached during the financial year 2018/19.

Borrowing

7. Figure 2: The following table summarises the Councils forecast Debt Portfolio as at 30th June 2018.

DMBC Debt Portfolio and Maturity Profile as at 30 th June 2018								
	Upper Limit %	Lower Limit %	Actual %	Actual £(m)				
Under 12 Months	30	0	6.28	33.690				
12 to 24 Months	50	0	14.48	77.687				
24 Months to 5 Years	50	0	12.99	69.668				
5 Years to 10 Years	75	0	5.22	27.982				
10 Years to 20 Years								
20 Years to 30 Years								
30 Years to 40 Years	95	10	61.03	327.494				
40 Years to 50 Years								
50 Years and above								
TOTAL			100.00	536.521				

- 8. During the 2018/19 financial year, the Council has a borrowing requirement of £92.3m . £19.3m in new external borrowing to support the Capital Programme, £60.5m to replace loans maturing during the year and £12.5m for the Investment & Modernisation Fund (the IMF borrowing will only be taken as and when new schemes have received the necessary approvals).
- 9. Short and long term interest rates remain low and offer opportunities for both shorter term borrowing and for locking in to longer term low rates. Interest rates are difficult to forecast despite the Bank of England forward guidance. There is speculation that the next bank base rate increase could be as early as August 2018 but is more likely to be November 2018. Any interest rate increases over this budget period should be slow and steady, with bank base rate potentially increasing from 0.5% to 1% by April 2019 but that will be dependent on the data seen between now and then and the forecast path of CPI, we will therefore target advantageous rates over the shorter terms to minimise interest costs. We will be targeting a maximum borrowing rate of 1.5% for all new lending taken out during the year.
- 10. Historically low interest rates does provide an opportunity to reverse the under borrowed position but this would come at an additional budget cost and based on forecast interest rates remaining low for the foreseeable future (50 year borrowing rates forecast to increase from 2.4% to 2.7% between now and March 2019) there is no real need to do so immediately. It should also be noted that the under borrowed position is currently being utilised to prepay the pension deficit contribution.
- 11. Treasury Management Officers confirm that no Prudential Indicators, as set in the Treasury Management Strategy Statement agreed by Council on 5th March, 2018, have been breached during this financial year.

Risks

- 12. Risks are managed in line with the Annual Treasury Management Strategy Statement agreed by Council on 5th March, 2018. Key risks relate to our investment portfolio:
 - a. The risk of reduced interest rates is considered minimal.
 - b. Counterparty risks are reviewed weekly and action taken to minimise the risk that any investments placed are returned on the due date. Creditworthiness data is received on a daily basis from our Treasury Consultants and action will be taken to reduce exposure or remove institutions from the list if negative indicators deem it appropriate.
 - c. The low interest rate environment will make it difficult to place surplus funds without a cost of carry to the council and it is therefore appropriate at this time to remain under borrowed and minimise the cost of holding funds until they are required.

St.Mary's Gyratory Improvements

Housing

Urban Centre Masterplan – Quality Streets

Allocation of External Planned Maintenance block budget to identify

£2.81m 2018/19; £10.79m over the 4 year programme): -

contractor element from in-house element (remaining in-house budget

	Funding Source	New Addition 2018/19	New Addition Total
		£m	£m
Adults, Health & Wellbeing			
Communities			
Improvements at Quarry Park, including installation of a French drain, memorial stone and plaque, posts, new benches, interpretation lectern and improvements to the path.	Section 106	0.03	0.03
Improvements at Hatchwell wood, including repairs to the pond, bridge and kissing gate. Also the provision of bird boxes, fencing, benches and bins to encourage the development and expansion of the volunteers group and improve the visitor experience	Section 106	0.01	0.01
A grant to Thorne-Moorends Town Council to contribute towards a larger scheme being delivered by the Town Council (total value £165k). The improvements will be specifically at Moorends recreation ground to provide additional equipment and contribute towards the costs associated with the pre-teen facility.	Section 106	0.05	0.05
Scawthorpe Library Building Improvements		0.05	0.05
Total Adults, Health & Wellbeing		0.14	0.14
<u>Learning & Opportunities: Children & Young People</u>			
New SEND school places at Levett, Maple and Heatherwood Schools as	SEND	0.40	0.40
per the cabinet report considered at Cabinet on the 17th July 2018.	Capital Grant	0.40	0.40
Total Learning & Opportunities: Children & Young People		0.40	0.40
	T	T	
Regeneration & Environment			
Development			
Allocation of Scot Lane block budget to purchase of 17 High St & 8-12 Scot Lane	Capital receipts	0.52	
Corresponding Reduction in Block Budget	.=5	-0.52	
Allocation of Integrated Transport block budgets to new schemes or additional resources to existing schemes:-	LTP Integrated Transport Funding		
Town Centre Cycle Parking		0.02	0.02
Cycling Infrastructure		0.18	0.18
Dropped Crossings Pedestrian Routes		0.04	0.04
Footways		0.07	0.07
Doncaster Bus Partnership Infrastructure		0.02	0.02
Active Travel Community Projects		0.03	0.03
Minor Works / Commuter Plan Works		0.12	
Corresponding Reduction in Block Budget		-0.48	-0.36
Allocation of Local Transport Plan Capital Pot Funding:	Local Transport		

Plan Capital Pot

0.20

0.46

0.20

0.46

Funding

MRR / RCCO

	Funding Source	New Addition 2018/19 £m	New Addition Total £m
External Planned Maintenance (Contractor)		2.46	6.96
Corresponding reduction in original block budget		-2.46	-6.96
Allocation of Communal Halls block budget to identify Shops and Flats	MRR		
element (remaining Communal Halls budget £0.1m 2018/19; £1.4m over			
the 4 year programme): -			
Shops and Flats		0.20	0.80
Corresponding reduction in original block budget		-0.20	-0.80
Fire works Low Rise Communal	MRR	0.10	0.10
Environment			
Allocation of Integrated Transport block budgets to new schemes or additional resources to existing schemes:-	LTP Integrated Transport Funding		
Safer Communities Main		0.05	0.05
School Reduced Speed Limits		0.10	0.10
A630 Church Way/Holmes Market Safety		0.03	0.03
A630 Church Way/Church View Safety		0.01	0.01
Thorne Road/Prince's Street Safety		0.01	0.01
A19 Askern Speed Limit Reduction		0.02	0.02
Ashton Road Braithwell Speed Reduction		0.01	0.01
A638 Hampole Signing Improvements		0.01	0.01
Shaftesbury Avenue/Tudor Road Safety		0.03	0.03
Ridgebalk Lane/Harold Avenue Safety		0.03	0.03
Direction Signing Borough Wide		0.05	0.05
Traffic Management Measures Main		0.10	0.10
Variable Message Sign Parrots Corner		0.02	0.02
CCTV WRW / Woodfield Way		0.02	0.02
Leger Way / Town Moor Avenue Improvements		0.04	0.04
A638 Highwayman Signing Improvements		0.02	0.02
Duke Street Parking		0.03	0.03
Lakeside Boulevard Parking		0.02	0.02
Corresponding Reduction in Block Budget		-0.60	-0.60
Allocation of Highways Maintenance block budgets to new or re-instated schemes or additional resources to existing schemes: -	LTP Highways Maintenance Funding		
Bridges Lubiles Bridge		0.40	0.40
Jubilee Bridge		0.40	0.40
Principal Inspections & Assessments		0.08	0.08
Clownes Bridge / Danum School Footbridge (retentions only)		0.01	0.01
Sutton Road Culvert		0.04	0.04
Bridge Joint Replacements		0.02	0.02
West Moor Drain Bridge		0.16	0.16
Intake School Footbridge		0.14	0.14
Common End Bridge		0.12	0.12
Corresponding Reduction in Block Budget		-0.97	-0.97
Highways		0.05	0.05
Hill Top Road Denaby Noise Reduction		0.05	0.05
Surface Dressing		0.75	0.75
Highway Maintenance Permanent Patching		0.43	0.43
Pre-Patching in preparation for Surface Dressing		0.30	0.30

	Funding Source	New Addition 2018/19	New Addition Total
		£m	£m
Sprotbrough Road/Melton Road Carriage Way		0.04	0.04
Oldfield Lane Stainforth		0.03	0.03
Micro-Asphalt Programme		0.10	0.10
Royal Avenue Carriage Way		0.05	0.05
Nutwell Lane Carriage Way		0.15	0.15
Cliff View Carriage Way		0.07	0.07
Marsh Lane Carriage Way		0.03	0.03
High Street Carriage Way		0.14	0.14
Rectory Lane Carriage Way		0.03	0.03
Old Road Carriage Way		0.13	0.13
Long Close Carriage Way		0.03	0.03
Oak Road Carriage Way		0.08	0.08
Warrenne Close Carriage Way		0.01	0.01
Ashburnham Road Carriage Way		0.02	0.02
Grantham Street Carriage Way		0.12	0.12
Fir Tree Drive Carriage Way		0.01	0.01
Middle Bank Roundabout		0.15	0.15
Footway Reconstruction		0.30	0.30
Footway Slurry Programme		0.15	0.15
Gully Covers & Frames		0.03	0.03
Corresponding Reduction in Block Budget		-3.20	-3.20
Winter Damage / Flood Resilience Fund	DfT Winter	0.54	0.54
	Damage Fund		
Additional Maintenance – Road Repairs	Corporate	1.00	1.00
	Resources		
Trading & Assets			
Allocation of Retained Buildings Investment programme to new scheme: -	Corporate resources		
Tickhill Square Boundary Wall		0.03	0.03
Woodlands Library Replace Faulty Track Lighting		0.02	0.02
Conisbrough Library Upgrade Mains and Replace Boiler		0.02	0.02
Warmsworth Library Upgrade Mains and New Electric Heaters		0.03	0.03
Museum Pellet Store Improvements		0.02	0.02
Stirling Centre Hub Replace Pipework		0.01	0.01
Cusworth Hall Toilet Refurbishment		0.05	0.05
Corresponding Reduction in Block Budget		-0.23	-0.23
Total Regeneration & Environment		2.25	2.25



STRATEGIC RISK PROFILE

Strategic Risk Profile

STRATEGIC RISKS REGISTER

Current Risk

There are currently 21 Strategic Risks and all have been updated as part of the Quarter 1 reporting process. The heat map opposite shows a summary of the scores.

17 risks have retained the same profile;

One risk profiles has increased:

Impact

- Failure to achieve the budget target for 2018/19and 4 risks profiles have reduced, due to the implementation of mitigating actions

Three risk profiles have been reduced:

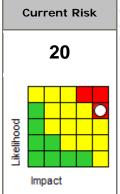
- Failure to respond to Borough emergencies
- Insufficient capacity and skills in Adults, Health & Wellbeing
- · Underdeveloped local market and ineffective market management

During the quarterly challenge process, no new strategic risks have been proposed. The risk around the underdeveloped local market is being re-worded to better reflect the key issue, the risk around the Trust budget is being re-worded to move the focus to the delivery against the budget and the following 3 risk are being proposed for demotion;

- Failure to respond adequately to borough emergencies
- Failure to deliver the EDI Objectives
- Insufficient capacity and skills in Adults, Health & Wellbeing

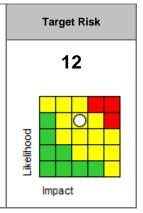
Failure to achieve the budget targets for 2018/19

Debbie Hogg



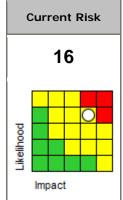
Current Position: The Council set the budget for 2018/19 in March 2018, which has been allocated to managers to manage costs within the budgets provided. The quarter 1 forecasts are currently being produced and the overall position will be available on the 20th July. However recent budget management discussions have highlighted a number of significant budget pressures.

Mitigating Actions: On-going budget pressures identified as part of the 2018/19 budget and resourced.Regular scrutiny of the budget position (including the increase to monthly financial monitoring and improving budget holder ownership of the budgets and skills where applicable). Improving the information available to budget holders e.g. devolved budgeting and pay information from the new HR system.



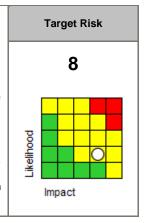
Failure to improve Data Quality will prevent us from ensuring that data relating to key Council and Borough priorities is robust and valid.

Debbie Hogg



Current position: Following the formal agreement of the Data Quality Strategy 2016/17 – 2020/21. There has been no significant progress in the agreement of the 2018/2019 Action Plan, this is expected to be progressed in the next quarter with the reconvening of the Data Quality working Group. Policy management and sign off and e-learning training completion continues to be monitored quarterly. Other areas of focus for this quarter has been to continue the activity needed to ensure we can respond effectively to the GDPR. Key projects and programmes such as the Doncaster Integrated People Solution and the Integrated Digital Care Record are focusing on specific problem areas in Adult Social Care to ensure deliverables are achieved.

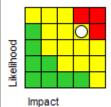
Mitigating Actions: In order to drive forward and embed the improvements in data quality, the proposal for additional funding (formerly to create a temporary Data Quality Team) will be utilised and deployed aligned to specific areas of focus. The Working Group with direction from Director of Corporate Resources will develop the approach in Quarter 2.



Children and Young People do not achieve in line with national expectation

Current Risk

16



ilipaci

Current Position: The School Improvement Strategy is in the process of being revised and rewritten. The three tier model of support will remain as schools have found that this has brought greater clarity to the risk assessment process. The strategy is being rewritten to reflect the diverse educational landscape in Doncaster and to recognise the need to engage with all schools and academies.

The Reading Strategy has now completed its second year. Outcomes particularly at KS2 have shown significant improvement in 2018. Doncaster's results have risen by 7% whilst nationally results have improved by 4%. In the combined measure of Reading, Writing and Maths, Doncaster's results have shown a similar uplift of 7% as opposed to 4% nationally. Much of this uplift can be attributed to the increase in Reading outcomes.

Mitigating Actions:

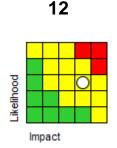
- Continue to challenge The Regional Schools Commissioner and Academy principals and CEOs on underperformance and through the new STEP process involve as many academies as possible in the School Improvement Strategy and STEP process.
- Revise and strengthen the School Improvement Strategy to involve a wider group of stakeholders and ensure engagement from all schools and settings.

. Continue to refine the School of Concern process to ensure that the right levels of support and challenge are given to schools. The School of Concern process has been strengthened to include input from all agencies involved in a specific school or setting. The number of Schools of Concern is declining gradually. A number of targeted schools will exit the SOC process as a result of improved outcomes at KS2 in 2018.

Deliver aspects of the One Doncaster Education and Skills Commission report - including KS2 and KS4 initiatives and support the delivery plan of the Education and Skills programme. Support the development and implementation of the SMOA delivery plan, specifically around Priorities 1 and 2. Priority 1 is developing Literacy and Numeracy at KS1 and KS2. We are working very closely with the School Improvement Officer for the Social Opportunity Area to identify and target 25 of the lowest performing schools with high proportions of disadvantaged pupils.

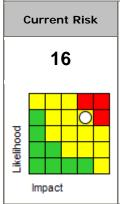
Damian Allen

Target Risk



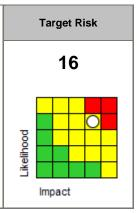
Without effective influence and engagement with the Sheffield City Region, there is a threat that Doncaster does not achieve economic potential benefit from the devolution deal

Peter Dale



Current position: On the 4th May 2018, South Yorkshire residents went to the polls and elected Dan Jarvis MP, receiving 144,154 votes out of 260,000 residents who went to the polls. Dan and his office are currently in the process of meeting South Yorkshire Leaders and officers (20th July Doncaster) to ascertain key priorities over his current term of office.

Mitigating actions: The proposition of a Yorkshire Devolution deal is still a number one priority, with officers within the Yorkshire region working on the finite detail to enable this to occur.



Failure by the Council and the Trust to agree and set a realistic annual budget target

Damian Allen

Current Risk

There is a proposal to re-word this risk to move the focus from setting the budget to delivering against it.

15

CST are still in the process of finalising their Q1 financial position therefore the update below is based on DCST's 2017/18 outturn position:

Doncaster Children's Services Trust 2017/18 Outturn

Impact

Doncaster Children's Services Trust (DCST) year-end outturn resulted in an over spend of £4.15m to the Council against the contract with DCST which was an increase of £1.16m since Q3. The outturn and increase from the £3m reported at Q3 mainly relates to high numbers of looked after children (45 more in the Care Ladder) and complex cases across all children which is similar to the regional and national trends. The main areas of demand increases on the Care Ladder are £2.28m on Out of Authority (OOA) placements and £1.05m in respect of 18+ accommodation and CIC transition accommodation.

To summarise, the Council will fund the over spend of £4.15m against the contract with DCST as follows:

Council general fund £3.1m (£1.23m business cases funded from general fund agreed following Q2, £0.95m Council's 70% risk share contribution for Q3 projected over spend on the contract with DCST, and £0.92m increase from Q3 including DCST's element of risk share that they are unable to fund).

Additional DSG £0.65m (£0.41m business case agreed following Q2, and £0.24m additional funding claimed at year end which is subject to Schools Forum approval).

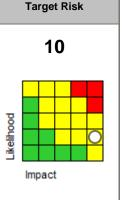
Council reserves £0.33m (funding of DCST's shortfall towards their 30% of risk share contribution of Q3 projected over spend on the contract with DCST).

DCST reserves £0.07m (reserve carried forward from previous financial year).

The Council agreed funding of £2.39m over the next three years to cover the Trust's supplementary resource requirements for "getting to good", continuation of the Growing Futures, Pause and Mockingbird approaches to work (Mockingbird has also successfully secured DfE funding). In 2017/18 DSCT drew down £1.27m of the funding which leaves a balance of £1.12m to be used over the next two financial years. At the previous Joint Performance and Finance meeting on 1st February 2018 DCST presented a draft benefits realisation framework, which will enable the group to monitor the impact of the additional funding on the outcomes. Further work is to be carried out to populate the benefits realisation framework with the spend and outcomes to date and will be reported back to the next Joint Performance and Finance meeting.

The Budget for 2018/19 has been agreed with DCST and includes a savings target of £2m. In addition to the £2m saving target, the Trust are also facing significant on-going pressures identified in the 2017/18 outturn position. Work is ongoing with DCST to understand the financial position for 2018/19 onwards and an update will be provided at the Q1 Joint Performance & Finance meeting (JPF) and Quarterly Performance Monitoring meeting (QPM).

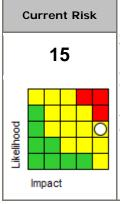
Mitigating Actions - The financial position is a significant risk to the Council and continuous



performance improvement. To mitigate this and ensure service improvement is sustained and protected over the longer term, monthly Operational Finance meetings have commenced. This has provided increased transparency of the financial position and includes more detailed information on the Care Ladder in particular movements in numbers and price by placement type and any income contributions. Monthly reporting within DCST is being developed to provide greater detail of its contract costs, and joint work with the Council's Financial Management section has begun in relation to the detail and format of the monthly report to be shared with the Council. A new Joint Resource panel with representatives from the Council, DCST and Doncaster CCG has started to ensure a more joined up approach to decision making and allocation of resources in relation to Children's placements.

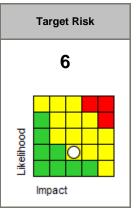
Failure to successfully prevent a major cyber attack

Debbie Hogg



Current position: Likelihood - Possible (3), Impact - Critical (5), therefore score once again 15. This is unlikely to change in this environment, however every measure is being taken to reduce risk wherever possible. An extensive amount of work has again been completed in the last quarter and the Public Service Network accreditation criteria has been submitted again with only a couple of lower risk actions to take.

Mitigating actions: Another security health check will be commissioned later in the year to further mitigate. We are also presently working in partnership with Rotherham Council to share our security expertise moving forward.



Savings from the Adults Health and Wellbeing Transformation Programme are not delivered as quickly as anticipated or are not achievable. Therefore alternative savings plans will be required in order to achieve the Medium Term Financial forecast.

Damian Allen

Current Risk 15

Current Position

The programme was given renewed focus in September 2017 with the consolidation of projects down to a more manageable number of 12 priority improvement projects. They were:

Residential Care Beds, Day Services, Working Age Residential Care Placements. Supported Living, Housing Related Support, Home Care. Intermediate Care, Delayed Transfers of Care, Continuing Healthcare, Equipment, Short Stay/Respite Care, Assistive Technology.

The Adults Health and Wellbeing Transformation Programme has now been refreshed for the start of 2018/19. Although Improvement Project work continues - this has resulted in a shift to more transformational areas of focus, centred on the customer journey and commissioning.

There have been notable successes during the past year, including; reductions in residential care placements, increases in direct payments, reduced delayed transfers of care and improvements to day opportunities.

Savings resulting from transformation have been included in the Medium Term Financial Forecast and the Mayor's budget proposals.

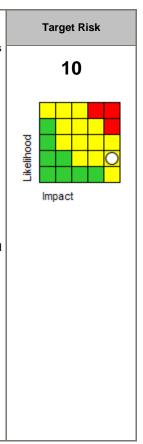
Services have experienced significant pressures during the year due to increasing demand and reduced resources. The pressure has been reduced through use of the Better Care Fund and Improved Better Care Fund and savings have been released through transformation.

Resources remain a key issue, particularly staffing and planned savings have been more difficult to achieve than initially anticipated.

Despite these challenges good progress is being made.

Mitigating Actions

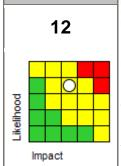
- Refresh of the Transformation Programme and Programme Plan (schedule & financial)
- Health and Social Care integration, including joint commissioning
- Assurance via the AHWb Programme Board
- Improved programme management



• Focus on the AHWb directorate priorities; Place Plan; Your Life Doncaster; Improvement and Resources; Effective Performance Management; Commissioning, Contracting and Compliance; Workforce Planning, Development and Recruitment and; Communication, Engagement and Participation

Failure to implement the Partnership priorities within the Doncaster Growing Together Portfolio

Debbie Hogg

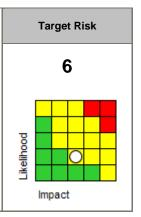


Current Risk

Current Position: Doncaster Growing Together is now delivering for the most part, but some programmes still need to develop and agree benefits. A piece of work to look at the volume of meetings and reports across the partnership will be completed to understand better the interactions between partnership meetings

Mitigating Action:

- DGT Performance Management changes implemented 2018-19
- Partnership review of meetings and Reports

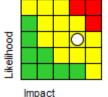


Failure to adequately implement effective joint working arrangements which could lead to ineffective delivery of childrens services across the wider partnership system

Damian Allen

Current Risk

12



Current Position: The Children and Families Partnership Executive Group is the forum for the arrangements to discharge the S10 statutory responsibility which is the core group of leading partner members.

Mitigating actions: The governance arrangements are have become established and comprise the Executive Board which meets monthly and which provides overarching governance and delivery oversight across the partnership of the CYPP along with a new fit for purpose sub structure and a new strategic forum which meets quarterly to comment plan and shape the CYPP championing the voice of CYP.

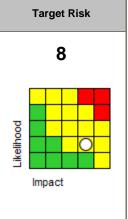
A review of CYPP partnership sub groups is underway which will provide greater clarity as to roles and responsibilities, and streamlining for more efficient reporting accountability. A report to the CFEG on 26th April, 2018 outlined this excercise and was considered again on the 12th July as well as measures being taken to new governance framework to reflect the necessity to be inspection ready across all frameworks on a continuous basis. A commissioning dashboard will be developed which identifies how money is spent across the landscape for CYP. In addition, the Joint Commissioning Resource Group is being improved to ensure better clarity as to expected standards.

The CYPP outcomes are monitored by the AD level partnership performance Executive Group and a new annual Impact report will be produced in June 2018 which will evaluate performance of children's services across the partnership in cognisance of the Outcomes framework. An Impact report is in the final stages of developement and will be presented to the CYP forum in September 2018

The new JSNA is a more dynamic document as is the consequential and substantial Children's plan for 2017-2020. The Participation and Engagement strategy professional version has been published and child friendly versions for both this and the CYPP have been launched.

The publication and application of the three key documents JSNA; CYPP and P&E strategy considerably mitigate this risk as well as the establishment and implementation of what is now a fit for purpose governance structure both underpinning the board and laterally in relationship to other strategic boards ,which will enhance the functionality of the Children and Families Partnership Strategic Forum as the keystone in the oversight and management of the children's strategic partnership across the entire 'estate'

Work is underway to evaluate the efficacy of rationalising reporting and accountability arrangements to the DCSB and CFEG to achieve better coordination and synergy, optimise resources and reflect the evolving role of the DCSB post – Wood review.



The Governance sub structure is aligned with and reflects the CYPP. A new Participation & engagement sub group has been in place since Dec 2016 and has been active developing the Participation & Engagement strategy and the co-production of the CYPP and the PES with children and young people and a child-friendly version of the PES was launched in October 2017 to mirror the child-friendly version of the CYPP. The P & E sub group has a priority to produce the action plan which supports and implements the actions proposed within the PES .

Target Risk Score: 4 (Impact) x 2(Likelihood) = 8

Workforce issues in AH&WB and support services, including vacancies, recruitment, staff development and sickness, reduce the ability to transform at the pace required in current plans

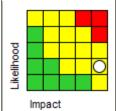
Damian Allen

Target Risk Current Risk Current Position 12 8 Status remains the same: Significant recruitment campaign has meant that key posts have now been filled and staff are now in post Permanent Head of Service now recruited to and has begun in post; this postholder will also provide additional support in relation to the transformation programme ikelihood. -ikelihood Staff absence is currently 11.92 - Amber - against a target of 11.1 Mitigating Actions Impact Impact Workforce development activity will continue and will focusing on how it can support the cultural change needed as part of the transformation programme. A staff Event is planned for the 20th and 21st of September - bringing LOCYP and AHWB staff together. 1st Frontline Engagement Group to convene on 10th September Recruitment of HoS has been undertaken - but vacancies at managerial and operational levels PMO undertaking a review of the Programme Budget to determine what allocation there within could be used to relieve pressure. Culture of 'One Tribe' being developed - whereby PMO staff can be seen as business supporting functions; but cannot not undertake care function. Workforce Development Project focused on ensuring that staff are trained (with positive impact on retainment).

The agreed standards and policies are not adequately understood and implemented by practitioners who work with vulnerable adults increasing the risk of vulnerable people experiencing harm or abuse

Damian Allen

Current Risk		Target Risk	
10	Current position: The Safeguarding Adults Hub was formed in April 2016 and has been in operation for 24 months. During this time the system and process has changed to ensure that we are Care Act compliant and applying the principles of Making Safeguarding Personal. All	10	



Safeguarding is now Managed within the Team enabling better management and monitoring of cases and ensuring a greater level of consistency. The Teams staffing resource has increased in order to facilitate these changes and has resulted in cases being responded to in a more timely manner at the front door.

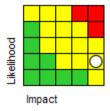
Since this time a further two stocktake reviews have taken place providing positive feedback to DMBC and the Safeguarding Adults Board and highlighting areas for development. A revised action plan has been developed incorporating outstanding actions and new actions from the most recent peer review recommendations, these are discussed and reviewed at the Performance and Quality sub group of the Safeguarding Adults Board (DSAB). Regular performance reports are completed and reported on to the DSAB for governance purposes.

The Board continues to provide a multi-agency training programme to support staff across the multi-agncy partnership to deliver safeguarding in line with South Yorkshire Procedures and the Care Act 2014.

Mitigating Actions: The Board has revised its Performance and Assurance framework which is providing assurance to the Board that safeguarding practice is now outcome focused and in line with the 6 principles of safeguarding adults.

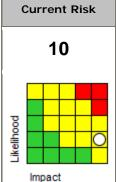
The Council has developed a draft Safeguarding Adults Policy and is currently working to develop internal safeguarding procedures all of which are aligned to South Yorkshire procedures and will be accompanied by mandatory training for key staff. The latest peer review took place 20th October 2017 by Dr Adi Cooper which was positively received by the DMBC and the Safeguarding Adults Board. An action plan is currently in development to respond to the recommendations identified and incorporate outstanding actions from previous reviews.

In addition a recent change of management within the Safeguarding Adults Hub has instigated a further business process review which is currently underway to ensure practice is Care act compliant and in line with Council Policy.



Failure to obtain assurance as to the safeguarding of children in the borough Failure to meet children's safeguarding performance requirements which could lead to an 'inadequate' inspection judgement by Ofsted

Damian Allen

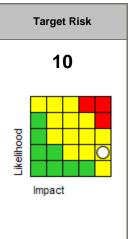


Current Position: The formal arrangements to monitor and review the effectiveness and input of services to children provided by the Trust are believed to provide assurance to this risk and go beyond contractual requirements. Overall the safeguarding indicators specific to children are now performing better than last year. Ofsted in its 2015 report and 4 subsequent Monitoring visits did not -raise any concerns as to the safety of children in the borough, but did recommend improvements to social work practice which have been addressed through the Ofsted Improvement Plan and the Ofsted monitoring visits and have borne fruit in the reinspection of 2017.

The Ofsted re inspection report of November 2017 reaffirmed the progress identified in the 4 monitoring visits and the results of the 2015 full inspection, to conclude that children's services in Doncaster were 'Good' in all categories and were worthy of a judgement of 'Good' overall, which is a significant turnaround from the position which has prevailed for more than a decade and the inspection report emphasises the improvements in quality of practice and that outcomes for children are improved. Social work is of a better quality where children are safeguarded well; most children are receiving an effective service delivered by an effective framework of social work intervention. This is underpinned by a highly effective performance management and audit programme with clear and evidential management oversight; the voice of the child is embedded with their wishes and feelings at the centre of decision making; and workforce morale and stability is good. The report commented favourably upon the Leadership, Management and Governance provided by the Council and the Trust which highlights good relationship management and effective governance arrangements. The reinspection report made 4 (fairly minor) recommendations which are contained within the Improvement plan which was submitted to Ofsted and which was discussed at the annual conversation with Ofsted on 25th June 2018 and on which the Joint Strategic Improvement Group will monitor.

Mitigating actions: Social work practice is challenged with the Trust at each finance and performance meeting and at individual HoS level and performance and quality is regularly challenged with the Trust at the high level QPM and at individual Head of Service level.

The Joint strategic Inspection Group reviews the Ofsted Improvement Plan and has done so with the new plan and ensure compliance with the new ILACS inspection framework to which the Council and Trust will be subject hereon. The Improvement plan captures the 4 recommendations made by Ofsted and a number of other 'areas for improvement' in the report which were not specifically identified as improvements but which will provide for better practice. The Improvement plan was submitted week commencing 23rd April, 2018 in advance of the deadline of 1st May, 2018.



The new ILACS framework provides for a more continuous and proportionate, risk based monitoring of performance by virtue of an 'Annual conversation with Ofsted which took place on 25th June, 2018 and short 2 day 'mini inspections' known as 'Focused visits' on dates yet to be notified. This framework replaces the full inspection within the former framework and is a more proportionate approach which is applied to 'good and Outstanding' Children's service Authorities.

The High level challenge meetings review specific audits and all challenge meetings review the basket of contractual PIs, which include bellwether PIs in respect of CIN plans; the care pathway – especially front door management; assessment completion and quality of audits. In addition, reference is made to volumetric measures and the wider context in order to provide reassurance as to caseload management; geographical / team pressures; deployment of staffing resources etc.

The DSCB receives a regular report of the audited cases from the DCST and regularly reviews the quality of Multi-Agency thematic audits at its Quality and Performance Sub Group.

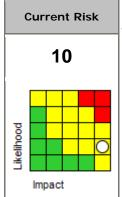
DMBC is clear that the three most pressing impediments to this risk remain demand management, placement policy and quality of practice

DMBC focus continues to be to ensure that quality of practice is maintained to a high standard; that management of demand is effective and that ways in which innovation can deliver more effective ways of working are explored and developed.

Target Risk Score: 5 (Impact) x 2(Likelihood) = 10

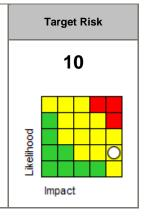
Doncaster systems do not integrate effectively to enable the rapid discharge of hospital patients, resulting in increased delayed transfers of care and risks to better care funding.

Damian Allen



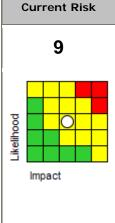
From the 4th August 2018, the IDT based at DRI will be operational on a 7 day basis. This 7 day rota is the start of our journey to 7 day working across our health and social care system.

Having a 7 day service at DRI will help mitigate against this risk.



Failure of partnership to engage in effective early intervention leading to inappropriate referrals to statutory services and unnecessary escalation of need and risk

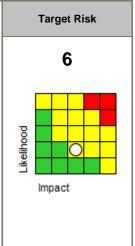
Damian Allen



Current Position— Contacts remain high (an average of 1870 in quarter 1) and remain high due to need in the community. Very few contacts are inappropriate or require Early Help services. The vast majority are for Information, Advice and Guidance and a significant number are NFA. The risk is that high demand pressures clog up the machinery and professional officer resource. The Conversion rate of contact to referral remains low which indicates inappropriateness of referral, particularly from one agency. There is an issue of incorrect threshold application by selected partners and the interface with early help remains a wicked issue.

Of relevance is the need to improve engagement across the EH partnership including engagement by identified LPs. Engagement in this cohort is highest in schools and PAFSS but is poor among health visitors; school nursing and maternity services. School LPs exhibit high caseloads which also compromise the effectiveness of the EH offer. There is also evidence of a fundamental misunderstanding of the LP role amongst some partners and concerns as to the capacity to undertake what is perceived to be an 'add on' to the 'day job'. There is an identified problem of EH cases not being picked up by PLs which are then becoming additions to the waiting list.

A high figure is not necessarily indicative of poor performance and if children need to be referred to social care then that is 'good' performance – 'appropriateness' is the key, high



numbers of children on a CP plan in Doncaster, would tend to support this hypothesis. The problem here is that there are a number of the referrals which are known to be 'inappropriate' and this refers in large part to the continued and thorny issue of referrals from one of the partners which continues to apply its protocol, this means that less than 10% of contacts are genuine cases for attention by social care.

High demand pressures are unhealthy for the work of social work teams in 'clogging up' the machinery and impact adversely on casework and referrals and re-referrals. Contacts below threshold which could have gone to the Early Help Hub are deemed 'inappropriate'. Inappropriate referrals which should have gone to Early help are subject to ongoing investigation and clarification. That said, Ofsted has rated practice as 'Good' with appropriate application of thresholds.

Mitigating actions: Cross reference to the volume of early help contacts shows a welcome improvement in contacts to the Hub which supports the impact of improved awareness and application of thresholds among Agency partners. Early help volumes are increasing but this is not having an obvious, corresponding impact, however, despite this pattern overall contacts may not necessarily reduce, because causal links are more complex than a straightforward binary effect and the hypothesis is that increased use of the Early Help Hub is capturing a significant number of cases which may have gone nowhere, or which were not being reported within any one single system.

The EH strategy group is carrying out work to investigate and seek solutions to the EH threshold and LP engagement issues identified above and has enhanced it's monitoring via a new performance scorecard and peer challenge at the Early help performance and practice group.

More fundamentally, the Children's strategic partnership continues to work to achieve a better understanding of the tracking and progress mapping of young people within the system and embed a consistent and coherent shared understanding of the early help offer and more generally the children's offer across the whole spectrum of the children's system from 'universal to acute.' and to that end, has engaged improvement partners to map flows across the whole children system to identify and address the pinch points

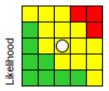
In addition, the deployment of the SYP front door Police resource at the Front Door to concentrate on Police referrals should improve understanding and address inherited backlogs and this is being followed up.

Target Risk Score: 3 (Impact) x 2(Likelihood) = 6

Failure to adequately address a sufficient number of Childrens Trust Pls (as definded in the service delivery contract)

Current Risk Curre

9



Impact

Current Position: The DCST is challenged by a series of regular performance monitoring fora, on a monthly and quarterly basis at all levels of senior management across both organisations and at public facing meetings with elected members in the scrutiny fora and at Corporate Parenting Board and have been further emboldened by the spilt screen accountability which the Children's scrutiny panel provides and which challenges both the Council in its holding to account of the Trust and the Trust itself. A commentary provided by the DCST and Pls and quality assurance is challenged and provides full public transparency.

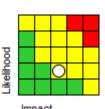
Areas of concern are escalated or reported on an exception basis to higher level Boards. Current areas of risk are:- Social Care demand management Placement policy – care management and costs, including numbers of SGO's, and Commissioning for complex cases; Re–referrals (new and emerging) High numbers of CIN & CPP & LAC – in themselves may not be a risk and may mitigate / address risk, but could burden the system and capacity, with consequential risks arising;

Mitigating actionsThe current arrangements and the number and scope of performance indicators are reviewed during each Annual Review process and in 2017 a new basket of Pls was completed and submitted on time to the Secretary of State which is more reflective of the child's journey and the development stage in the maturity of the Trust and was implemented from Q1 2017/2018, which remains in place for 2018-19. The Trust is challenged against each Pl of concern at every meeting as to progress and actions planned or taken and the effectiveness thereof. A more rationalised challenge process is in place with more emphasis on exception reporting and which is more proportionate at each level of the managerial hierarchy The split screen report to the Children's scrutiny panel provides robust and forensic analysis of performance against exception and good performing Pls and challenges the Director of People as to his oversight and accountability of the Trust performance as well as the specific performance behind the Pl themselves. The Annual contract review process provides an opportunity to continuously evaluate the number quality and scope of performance and other progress measures.

Damian Allen

Target Risk

6



Impact

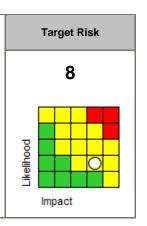
Failure to deliver the EDI Objectives within the Framework could result in the council being exposed to public 'due regard' challenge

Debbie Hogg

8 Impact

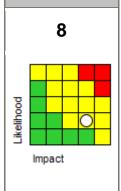
IT IS PROPOSED THAT THIS STRATEGIC RISK IS DEMOTED AS PART OF THE Q1 REVIEW PROCESS

Current Position: The EDI Framework is agreed and in place. There is a robust action plan for 2018/19 with measurable activity to demonstrate activity against the outcomes. The outcomes are embedded within service plans and/or DGT programmes and projects and EDI continues to be merged into 'business as usual' activity.



Failure to respond adequately to borough emergencies or mitigate effectively against the effects of extreme weather conditions e.g. flooding

Peter Dale



Current Risk

THIS RISK BE BEING PROPOSED FOR DEMOTION DUE TO THE ROBUST PLANS IN PLACE TO MANAGE BOROUGH EMERGENCIES AND THE RISK REACHING TARGET PROFILE

Resilience and Emergency Planning worked hard with partners from the Emergency Services and Health to put in place the arrangements for the delivery of a safe and enjoyable Tour de Yorkshire in May 2018

The successful delivery has contributed to the cycle legacy for Doncaster, community engagement and enjoyment and helped to increase pride in the borough. However it has had a major impact on the delivery of the work priorities of the resilience and emergency planning Team.

In addition to the Tour De Yorkshire Resilience and Emergency Planning have supported the delivery of over 130 Doncaster events by providing advice to event organisers, coordinating event information across service areas and partners and providing specific Emergency Planning Advice. Events have included Community Events, Sporting Events, Concerts, Road Races and Parades.

46 Training and exercise events have been delivered for Corporate Emergency Response Teams working at a Strategic, Tactical and Operational Level.

Over 500 staff have been trained in a range of skills including response to security incidents, COMAH incidents, evacuation and shelter and flood response.

Target Risk 8 Impact

) Failure to identify and manage Health and Safety risks

Peter Dale

R Impact

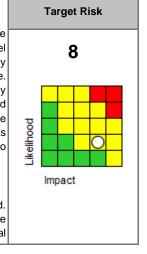
Current Risk

Fire Safety High Rise Flats following the Grenfell disaster

High Rise Fire Safety Group in place to advise and support St Leger Homes (SLH) where required with a target of reducing the residual risk to as low as reasonably practicable. A Level 4 Fire Risk Assessment Survey of all high rises conducted by external contractor and a priority based work program has been implemented by SLH to implements recommendations made. Doncaster Council's Interim H&S Manager and Fire Safety Advisor continue to have 4-weekly meetings with SLH to receive progress updates on all Fire Safety recommendations and discuss or resolve any issues that may have arisen. As it currently stands the completion date for all priority remedial works is by the end of October 2018. Please note that fire safety works do not include the priority D recommendations (unlimited timescale) as a decision still needs to be made about if and when these will be picked up.

Corn Exchange Roof works

The roofing work has been extended until December 2018, due to H&S issues identified. Principal Contractor (Stone edge) has completed a condition survey of specific areas of the Corn and made short term and longer term recommendation to ensure safety. The remedial



work has started and mitigating controls have been put in place by the Principal Contractor for the duration of the project. The Councils Project Manager continues to undertake a monitoring function, holding review meetings and engaging with the Councils Corporate Health and Safety team for support and advice where required.

St Leger Homes falls from height

There has been a fall from height incident and an investigation is underway.

Orange Croft

A number of fire safety issues have been identified at an SLH managed Caravan Site (Orange Croft). St Leger Homes have put together an action plan to resolve the Fire Safety issues identified at Orange Croft. SLH is further engaging an external risk assessment of the site to prioritise actions. The audit plan for Orange Croft and other relevant sites will now form part of the High Rise Fire Safety Group, as an overseeing function, to ensure support is provided to SLH by the Council and to monitor closure of actions.

Obsolete Technology

The Councils current accident and incident reporting software is obsolete and no longer supported, this puts the Council at risk if the software was to suffer a critical failure. The obsolete software is also restrictive in that it does not have the facility for the H&S team to track investigations or for People Managers to access reports within areas of their responsibility, and is therefore not a clear auditable process The Council's Health and Safety Team have purchased a new Incident Reporting and Audit Software package, SHE Assure which will be release to be used by all services by the end of August 2018. A training programme for people managers is available on the HR Portal prior to the system going live. To supplement this training there will be an online training video available on the Learning Pool and for all People Mangers. Once fully implemented the new software system will enable the Councils H&S Section too, where necessary, advise and support the Council People Managers to ensure that appropriate actions are undertaken to mitigate risk and to maintain any residual risk to 'as low as reasonably practicable'

The potential personal financial position facing individual citizens across Doncaster Borough may result in an increase of poverty and deprivation

Damian Allen

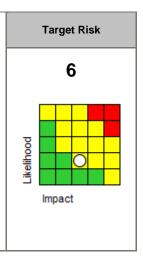
Current Risk

6

Current Position: is that we lack an up to date assessment of child poverty, or a co-ordinated local response, underpinned by any strategy / plan. As a result, we are failing to reduce levels of child poverty in the borough, or mitigate its impact.

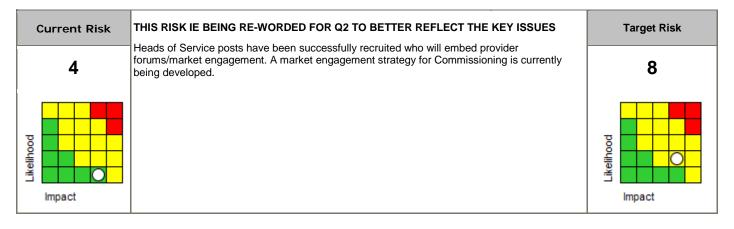
Mitigating actions: The young commissioners identified 4 areas to prioritise; health, benefits, debt and transitions. These have formed the basis of evidence sessions they hosted during Q1 where the young commissioners were able to interrogate decision makers around the services they provide and their plans to improve support for disadvantaged pupils in the future. A draft report has been provided to DMBC for comment and is planned to be launched in September 2018. In Q3 it is planned that Doncaster Council will bring together its partners and young people to plan and agree a borough wide approach to tackling child poverty in Doncaster

Welfare Reform remains the biggest issue in relation to poverty for the next year and and the primary work of the Anti-Poverty Steering Group (APSG) is focused on this area in 2018/19 which is an approach which has been endorsed by Team Doncaster.



An underdeveloped local market and ineffective market management affects the ability to change services, leading to market instability and difficulty in meeting the needs of vulnerable people.

Damian Allen



As a result of insufficient capacity and skills in AH&WB commissioning, contract management and monitoring is not effective, leading to non-compliance with legislation

Damian Allen

Current Risk		Target Risk
3	THIS RISK IS PROPOSED FOR DEMOTION AS IT HAS BEEN MANAGED TO TARGET PROFILE 2 Heads of Service posts have been successfully recruited. Commissioning Manager post remains vacant and seeking to fill post.	6
Likelihood	In terms of contract management and monitoring, the Care Quality Commission have rated regulated services in the borough above our benchmarked comparators. Therefore the contract management and monitoring is not a significant risk.	lmpact



GOVERNANCE INDICATORS

Sickness – Days per FTE		Value	Target	DoT	Traffic Light
Adults Health and Well-Being		11.92	11.10	1	
Corporate Resources		6.17	5.70	1	
Learning and Opportunities CYP		8.43	7.30	•	
Regeneration and Environment		8.97	8.40	•	
Whole Authority Sickness		9.19	8.50	1	
PDR Completion - % of workforce wi	th a PDR recorded	Value	Target	DoT	Traffic Light
Adults Health and Well-Being	111 out of 126	88%	95%	•	
Corporate Resources	113 out of 117	97%	95%		
Learning and Opportunities CYP	73 out of 77	95%	95%		
Regeneration and Environment	104 out of 137	76%	95%	•	
Whole Authority	401 out of 457	88%	95%	•	
Data Protection Incident that had an Completed within 10 working days	initial assessment	Value	Target	DoT	Traffic Light
Adults Health and Well-Being	0 incidents	100%	100%		②
Corporate Resources	0 incidents	100%	100%		
Learning and Opportunities CYP	0 incidents	100%	100%		
Regeneration and Environment	0 incidents	100%	100%		
Whole Authority	0 incidents	100%	100%		
% of Freedom of Information Reque timescale	sts responded to within	Value	Target	DoT	Traffic Light
Adults, Health & Wellbeing - % of Fre Requests responded to within timeso		96%	95%	•	②
Corporate Resources - % of Freedom responded to within timescale	of Information Requests	97%	95%		
Learning & Opportunities - % of Free Requests responded to within timeso		94%	95%		
Regeneration & Environment - % of F Requests responded to within timeso		86%	95%	•	
Whole Authority - % of Freedom of In responded to within timescale	nformation Requests	93%	95%	•	